

# Event Notes – WSL Stop #3 MEO RIP CURL PRO PORTUGAL

Wednesday 8 March, 2023 – Thursday 16 March, 2023

# Women's Championship Tour LEADERBOARD 2023

Ran						Tour Stop									
k	+/-	Name	Country	Points	1	2	3	4	5	6	7	8	9	10	11
1	-	Carissa Moore	HAW	14745	1	5	-	-	-	-	-	-	-	-	-
1	+4	Molly Picklum	AUS	14745	5	1	-	-	-	-	-	-	-	-	-
3	-1	Tyler Wright	AUS	13885	2	3	-	-	-	-	-	-	-	-	-
4	+1	Gabriela Bryan	HAW	10830	5	3	-	-	-	-	-	-	-	-	-
5	+4	Caroline Marks	USA	10410	9	2	-	-	-	-	-	-	-	-	-
6	-1	Brisa Hennessy	CRI	9490	5	5	-	-	-	-	-	-	-	-	-
7	-4	Lakey Peterson	USA	8695	3	9	-	-	-	-	-	-	-	-	-
7	-4	Bettylou Sakura Johnson	HAW	8695	3	9	-	-	-	-	-	-	-	-	-
9	-	Caitlin Simmers	USA	7355	9	5	-	-	-	-	-	-	-	-	-
9	-4	Tatiana Weston-Webb	BRA	7355	5	9	-	-	-	-	-	-	-	-	-
11	+6	Stephanie Gilmore	AUS	5790	17	5	-	-	-	-	-	-	-	-	-
12	-3	Sally Fitzgibbons	AUS	5220	9	9	-	-	-	-	-	-	-	-	-
12	-3	Isabella Nichols	AUS	5220	9	9	-	-	-	-	-	-	-	-	-
12	-3	Macy Callaghan	AUS	5220	9	9	-	-	-	-	-	-	-	-	-
15	-6	Teresa Bonvalot	POR	3655	9	17	-	-	-	-	-	-	-	-	-
16	+5	Zoe McDougall	HAW	2610	-	9	-	-	-	-	-	-	-	-	-
16	-7	Alyssa Spencer	AUS	2610	9	-	-	-	-	-	-	-	-	-	-
16	+5	Luana Silva	HAW	2610	-	9	-	-	-	-	-	-	-	-	-
16	-7	Moana Jones Wong	HAW	2610	9	-	-	-	-	-	-	-	-	-	-
20	-3	Sophie McCulloch	AUS	2090	INJ	INJ	-	-	-	-	-	-	-	-	-

20	-3	Courtney Conlogue	USA	2090	17	17	-	-	-	-	-	-	-	-	-
20	-3	Johanne Defay	FRA	2090	INJ	INJ	-	-	-	-	-	-	-	-	-

# FIXTURES & RESULTS 2023

Date	Location	Country	Event	Winner	Runner-Up
Jan 29-Feb 10	Banzai Pipeline	Hawaii	Billabong Pro Pipeline	Carissa Moore	Tyler Wright
Feb 12-23	Sunset Beach	Hawaii	Hurley Pro Sunset Beach	Molly Picklum	Caroline Marks
Mar 08-16	Peniche	Portugal	MEO Rip Curl Pro Portugal	-	-
Apr 04-14	Bells Beach	Australia	Rip Curl Pro Bells Beach	-	-
Apr 20-30	Margaret River Main Break	Australia	Margaret River Pro	-	-
May 27-28	Surf Ranch	USA	Surf Ranch Pro	-	-
Jun 09-18	Punta Roca	El Salvador	Surf City El Salvador Pro	-	-
Jun 23-Jul 01	Saquarema	Brazil	VIVO Rio Pro Presented By Corona	-	-
Jul 13-22	Jeffery's Bay	South Africa	Corona Open J-Bay	-	-
Aug 11-20	Teahupoo	Tahiti	SHISEIDO Tahiti Pro Presented By Outerknown	-	-
Sep 07-15	Lower Trestles	USA	Rip Curl WSL Finals	-	-

# PAST WORLD CHAMPIONS (1977-2022)

Season	Winner	Country
1977	Margo Oberg	Hawaii
1978	Lynne Boyer	Hawaii
1979	Lynne Boyer	Hawaii
1980	Margo Oberg	Hawaii
1981	Margo Oberg	Hawaii
1982	Debbie Beacham	USA
1983-84	Kim Mearig	USA
1984-85	Freida Zamba	USA
1985-86	Freida Zamba	USA
1986-87	Freida Zamba	USA
1987-88	Wendy Botha	South Africa
1988	Freida Zamba	USA
1989	Wendy Botha	Australia
1990	Pam Burridge	Australia
1991	Wendy Botha	Australia
1992	Wendy Botha	Australia
1993	Pauline Menczer	Australia
1994	Lisa Andersen	USA
1995	Lisa Andersen	USA
1996	Lisa Andersen	USA
1997	Lisa Andersen	USA
1998	Layne Beachley	Australia
1999	Layne Beachley	Australia
2000	Layne Beachley	Australia
2001	Layne Beachley	Australia
2002	Layne Beachley	Australia
2003	Layne Beachley	Australia
2004	Sofia Mulanovich	Peru
2005	Chelsea Hedges	Australia
2006	Layne Beachley	Australia
2007	Stephanie Gilmore	Australia
2008	Stephanie Gilmore	Australia
2009	Stephanie Gilmore	Australia
2010	Stephanie Gilmore	Australia
2011	Carissa Moore	Hawaii
2012	Stephanie Gilmore	Australia
2013	Carissa Moore	Hawaii
2014	Stephanie Gilmore	Australia
2015	Carissa Moore	Hawaii
2016	Tyler Wright	Australia
2017	Tyler Wright	Australia
2018	Stephanie Gilmore	Australia
2019	Carissa Moore	Hawaii
2020-21	Carissa Moore	Hawaii
2022	Stephanie Gilmore	Australia

# PENICHE EVENT HISTORY (2009-2022)

Season	Winner	Country	Stance	Score	Runner-Up
2009	Сосо Но	HAW	Regular	15.83	Chelsea Hedges
2010	Carissa Moore	HAW	Regular	17.44	Stephanie Gilmore
2019	Caroline Marks	USA	Goofy	13.73	Lakey Peterson
2022	Tatiana Weston-Webb	BRA	Goofy	15.33	Lakey Peterson

# **EVENT MULTIPLE WINNERS (2009-2022)**

```
Total Victories
```

Surfer

Country

Years

Never Occurred

# **EVENT APPEARANCE RECORDS (2009-2022)**

Total Events	Surfer	Span
4	Sally Fitzgibbons	2009-2022
4	Stephanie Gilmore	2009-2022
3	Paige Hareb	2009-2019
3	Carissa Moore	2010-2022
3	Silvana Lima	2009-2019
3	Сосо Но	2009-2019
2	Malia Manuel	2019-2022
2	Rebecca Woods	2009-2010
2	Sofia Mulanovich	2009-2010
2	Lakey Peterson	2019-2022
2	Johanne Defay	2019-2022
2	Tatiana Weston-Webb	2019-2022
2	Bruna Schmitz	2009-2010
2	Chelsea Hedges	2009-2010
2	Brisa Hennessy	2019-2022
2	Rosy Hodge	2009-2010
2	Bronte Macaulay	2019-2022
2	Alana Blanchard	2009-2019
2	Courtney Conlogue	2019-2022

# WSL 2023 CT SEASON LEADERS

Average Heat Score				
Surfer	Average			
Molly Picklum	10.72			
Carissa Moore	10.16			
Lakey Peterson	9.79			
Gabriela Bryan	9.58			
Luana Silva	9.29			
Caroline Marks	9.16			
Tyler Wright	9.11			
Stephanie Gilmore	8.93			
Zoe McDougall	8.60			
Caitlin Simmers	8.58			

Highest Scoring Heat						
Surfer	Heat Score	Event				
Gabriela Bryan	15.00	Hurley Pro Sunset Beach				
Stephanie Gilmore	14.17	Hurley Pro Sunset Beach				
Tyler Wright	13.43	Billabong Pro Pipeline				
Lakey Peterson	13.33	Billabong Pro Pipeline				
Caroline Marks	13.10	Hurley Pro Sunset Beach				
Caitlin Simmers	12.67	Billabong Pro Pipeline				
Molly Picklum	12.34	Hurley Pro Sunset Beach				
Caitlin Simmers	12.23	Hurley Pro Sunset Beach				
Carissa Moore	12.17	Billabong Pro Pipeline				
Tyler Wright	12.17	Hurley Pro Sunset Beach				

Average Wave Score				
Average				
3.55				
3.34				
3.33				
3.32				
3.20				
3.14				
2.96				
2.86				
2.84				
2.69				

Most Total Heat Wins				
Surfer	Heat Wins			
Molly Picklum	7			
Carissa Moore	6			
Gabriela Bryan	5			
Tyler Wright	5			
Caroline Marks	4			
Bettylou Sakura Johnson	3			
Brisa Hennessy	3			
Caitlin Simmers	2			
Lakey Peterson	2			
Stephanie Gilmore	2			

Total Waves Caught				
Surfer	Total Waves			
Tyler Wright	48			
Caroline Marks	39			
Molly Picklum	37			
Carissa Moore	36			
Bettylou Sakura Johnson	33			
Tatiana Weston-Webb	31			
Gabriela Bryan	31			
Stephanie Gilmore	28			
Caitlin Simmers	28			
Brisa Hennessy	26			

Highest Scoring Wave					
Surfer	Heat Score	Event			
Carissa Moore	8.00	Semi-Finals,Heat 2,Wave			
		3,Billabong Pro Pipeline			
Gabriela Bryan	8.00	Quarter-Finals,Heat 3,Wave			
		3, Hurley Pro Sunset Beach			
Molly Picklum	8.00	Round 1,Heat 6,Wave			
		2,Billabong Pro Pipeline			
Tyler Wright	8.00	Semi-Finals,Heat 1,Wave			
		2,Billabong Pro Pipeline			
Tyler Wright	8.00	Quarter-Finals,Heat 2,Wave			
		6,Hurley Pro Sunset Beach			
Molly Picklum	7.67	Round 3,Heat 6,Wave			
		8,Billabong Pro Pipeline			
Caroline Marks	7.50	Final,Heat 1,Wave 2,Hurley Pro			
		Sunset Beach			
Stephanie Gilmore	7.50	Round 3,Heat 3,Wave 13,Hurley			
		Pro Sunset Beach			
Caroline Marks	7.33	Semi-Finals,Heat 2,Wave			
		3,Hurley Pro Sunset Beach			
Carissa Moore	7.17	Final,Heat 1,Wave 3,Billabong			
		Pro Pipeline			

Highest % of Excellent Scores of total waves caught					
Surfer	Excellent Scores (8.0 – 10.0)				
Tyler Wright	4%				
Gabriela Bryan	3%				
Molly Picklum	2%				
Carissa Moore	2%				
Lakey Peterson	0%				
Caroline Marks	0%				
Isabella Nichols	0%				
Macy Callaghan	0%				
Zoe McDougall	0%				
Alyssa Spencer	0%				

# **2023 SURFERS BIOS**

#### Teresa Bonvalot (POR)



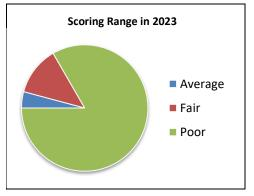
Bio Information				
Age	23			
Height	5"9 (177cm)			
Weight	114.4lbs (52kg)			
Stance	Goofy			
Hometown	Cascais			
World CT Titles	-			

2023 CT Stats					
Rank	15				
Total Heat Wins	1				
Average Heat Score 2.96					
Highest Heat Score	6.34 - Round 2, Billabong Pro Pipeline v				
	Courtney Conlogue, Isabella Nichols				
Best Wave	4.17 - Round 2, Billabong Pro Pipeline v				
Dest wave	Courtney Conlogue, Isabella Nichols				
Best Finish 9th - Billabong Pro Pipeline					

Career CT Stats					
Years on Tour	6 (2013-2023)				
Total Heat Wins	2				
Average Heat Score	6.88				
Highest Heat Score	10.56 - Round 2, Cascais Women's Pro 2014 v Stephanie Gilmore				
Total Events	7				
Best Finish	-				

	2023 CT Finishes									
Billabong Pro Pipeline	Hurley Pro Sunset Beach	MEO Rip Curl Pro Portugal	Rip Curl Pro Bells Beach	Margaret River Pro	Surf Ranch Pro	Surf City El Salvador Pro	VIVO Rio Pro Presented By Corona	Corona Open J- Bay	SHISEIDO Tahiti Pro Presented By Outerknown	Rip Curl WSL Finals
9th	17th	-	-	-	-	-	-	-	-	-

Scoring Range in 2023						
Range Waves Caught Percentage of Total Waves Caught						
Average (4.0-5.9)	1	4%				
Fair (2.0-3.9)	3	12%				
Poor (0-1.9)	20	83%				



Career Finishes at Peniche				
Year Round Finish				
CT Debut at this Event				

#### Gabriela Bryan (HAW)



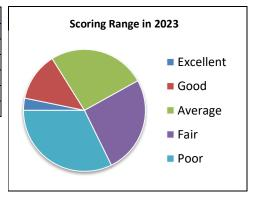
Bio Information				
Age	20			
Height	-			
Weight	-			
Stance	Regular			
Hometown	Kilauea, Kauai			
World CT Titles	-			

2023 CT Stats					
Rank	4				
Total Heat Wins	5				
Average Heat Score	9.58				
Highest Heat Score	15 - Quarter-Finals, Hurley Pro Sunset Beach v Carissa Moore				
Best Wave 8.00 - Quarter-Finals, Hurley Pro Sunset Be v Carissa Moore					
Best Finish	3rd - Hurley Pro Sunset Beach				

Career CT Stats					
Years on Tour	2 (2019-2023)				
Total Heat Wins	5				
Average Heat Score	10.16				
Highest Heat Score	15.00 - Quarter-Finals, Hurley Pro Sunset Beach 2023 v Carissa Moore				
Total Events	13				
Best Finish	-				

	2023 CT Finishes									
Billabong Pro Pipeline	Hurley Pro Sunset Beach	MEO Rip Curl Pro Portugal	Rip Curl Pro Bells Beach	Margaret River Pro	Surf Ranch Pro	Surf City El Salvador Pro	VIVO Rio Pro Presented By Corona	Corona Open J- Bay	SHISEIDO Tahiti Pro Presented By Outerknown	Rip Curl WSL Finals
5th	3rd	-	-	-	-	-	-	-	-	-

Scoring Range in 2023							
Range	Waves Caught	Percentage of Total Waves Caught					
Excellent (8.0-10)	1	3%					
Good (6.0-7.9)	4	12%					
Average (4.0-5.9)	8	25%					
Fair (2.0-3.9)	8	25%					
Poor (0-1.9)	10	32%					



Career Finishes at Peniche						
Year Round Finish						
2022	Round 3					

## Macy Callaghan (AUS)



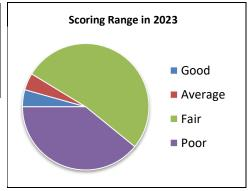
Bio Information				
Age	22			
Height	-			
Weight	-			
Stance	Regular			
Hometown	Avoca Beach, NSW			
World CT Titles	-			

2023 CT Stats					
Rank	12				
Total Heat Wins	1				
Average Heat Score	7.4				
Highest Heat Score	9.67 - Round 1, Hurley Pro Sunset Beach v Lakey Peterson, Gabriela Bryan				
Best Wave	6.00 - Round 1, Hurley Pro Sunset Beach v Lakey Peterson, Gabriela Bryan				
Best Finish	9th - Billabong Pro Pipeline 9th - Hurley Pro Sunset Beach				

Career CT Stats					
Years on Tour	4 (2017-2023)				
Total Heat Wins	6				
Average Heat Score	9.43				
Highest Heat Score	14.33 - Semi-Finals, Roxy Pro France 2018 v Bronte Macaulay				
Total Events	27				
Best Finish	-				

2023 CT Finishes										
Billabong Pro Pipeline	Hurley Pro Sunset Beach	MEO Rip Curl Pro Portugal	Rip Curl Pro Bells Beach	Margaret River Pro	Surf Ranch Pro	Surf City El Salvador Pro	VIVO Rio Pro Presented By Corona	Corona Open J- Bay	SHISEIDO Tahiti Pro Presented By Outerknown	Rip Curl WSL Finals
9th	9th	-	-	-	-	-	-	-	-	-

Scoring Range in 2023								
Range Waves Caught Percentage of Total Waves Caught								
Good (6.0-7.9)	1	4%						
Average (4.0-5.9)	1	4%						
Fair (2.0-3.9)	12	52%						
Poor (0-1.9)	9	39%						



Career Finishes at Peniche					
Year Round Finish					
2019	Round 3				

#### **Courtney Conlogue (USA)**



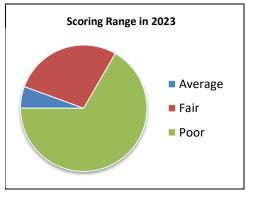
Bio Information					
Age	30				
Height	5"9 (177cm)				
Weight	138.6lbs (63kg)				
Stance	Regular				
Hometown	Santa Ana, California				
World CT Titles	-				

2023 CT Stats					
Rank	20				
Total Heat Wins	0				
Average Heat Score	5.25				
Highest Heat Score	6.00 - Round 2, Hurley Pro Sunset Beach v Isabella Nichols, Caitlin Simmers				
Best Wave	4.00 - Round 1, Hurley Pro Sunset Beach v Sally Fitzgibbons, Brisa Hennessy				
Best Finish	17th - Billabong Pro Pipeline 17th - Hurley Pro Sunset Beach				

Career CT Stats						
Years on Tour	11 (2006-2023)					
Total Heat Wins	175					
Average Heat Score	12.26					
Highest Heat Score	19.40 - Round 4, Target Maui Pro 2014 v Coco Ho					
Total Events	94					
Best Finish - 13 Titles	1st - Outerknown Tahiti Pro 2022 1st - Rip Curl Pro Bells Beach 2019 1st - Roxy Pro France 2018 1st - Vans US Open of Surfing 2018 1st - Rip Curl Women's Pro Bells Beach 2017 1st - Outerknown Fiji Women's Pro 2017 1st - Rip Curl Women's Pro Bells Beach 2016 1st - Cascais Women's Pro 2016 1st - Cascais Women's Pro 2016 1st - Women's Drug Aware Margaret River Pro 2015 1st - Oi Rio Women's Pro 2015 1st - Cascais Women's Pro 2015 1st - TSB Bank NZ Surf Festival 2013 1st - Commonwealth Bank Beachley Classic 2012					

	2023 CT Finishes									
Billabong Pro Pipeline	Hurley Pro Sunset Beach	MEO Rip Curl Pro Portugal	Rip Curl Pro Bells Beach	Margaret River Pro	Surf Ranch Pro	Surf City El Salvador Pro	VIVO Rio Pro Presented By Corona	Corona Open J- Bay	SHISEIDO Tahiti Pro Presented By Outerknown	Rip Curl WSL Finals
17th	17th	-	-	-	-	-	-	-	-	-

Scoring Range in 2023								
Range Waves Caught Percentage of Total Waves Caught								
Average (4.0-5.9)	1	5%						
Fair (2.0-3.9)	5	27%						
Poor (0-1.9)	12	66%						



Career Finishes at Peniche					
Year Round Finish					
2022	Quarter-Finals				
2019	Round 3				

## Sally Fitzgibbons (AUS)



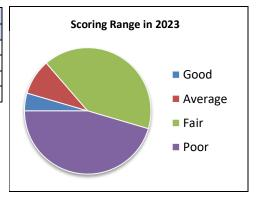
Bio Information				
Age	32			
Height	5"6 (170cm)			
Weight	129.8lbs (59kg)			
Stance	Regular			
Hometown	Gerroa, NSW			
World CT Titles	-			

2023 CT Stats				
Rank	12			
Total Heat Wins	1			
Average Heat Score	7.41			
Highest Heat Score	7.67 - Round 1, Billabong Pro Pipeline v Brisa Hennessy, Isabella Nichols			
Best Wave	6.00 - Round 1, Billabong Pro Pipeline v Brisa Hennessy, Isabella Nichols			
Best Finish	9th - Billabong Pro Pipeline 9th - Hurley Pro Sunset Beach			

Career CT Stats					
Years on Tour	14 (2007-2023)				
Total Heat Wins	247				
Average Heat Score	13.14				
Highest Heat Score	19.77 - Quarter-Finals, Roxy Pro France 2013 v Stephanie Gilmore				
Total Events	117				
Best Finish - 12 Titles	1st - Rip Curl Rottnest Search presented by Corona 2020-21 1st - Oi Rio Pro 2019 1st - Women's Drug Aware Margaret River Pro 2017 1st - Fiji Women's Pro 2015 1st - Rio Women's Pro 2014 1st - Fiji Women's Pro 2014 1st - Rip Curl Women's Pro Bells Beach 2012 1st - Billabong Rio Pro 2012 1st - Rip Curl Women's Pro Bells Beach 2011 1st - Subaru Pro TSB Bank Women's Surf Festival 2011 1st - Nike US Open of Surfing 2011				

	2023 CT Finishes									
Billabong Pro Pipeline	Hurley Pro Sunset Beach	MEO Rip Curl Pro Portugal	Rip Curl Pro Bells Beach	Margaret River Pro	Surf Ranch Pro	Surf City El Salvador Pro	VIVO Rio Pro Presented By Corona	Corona Open J- Bay	SHISEIDO Tahiti Pro Presented By Outerknown	Rip Curl WSL Finals
9th	9th	-	-	-	-	-	-	-	-	-

Scoring Range in 2023							
Range Waves Caught Percentage of Total Waves Caught							
Good (6.0-7.9)	1	4%					
Average (4.0-5.9)	2	9%					
Fair (2.0-3.9)	9	40%					
Poor (0-1.9)	10	45%					



Career Finishes at Peniche					
Year Round Finish					
2022	Round 3				
2019	Quarter-Finals				
2010	Quarter-Finals				
2009	Quarter-Finals				

## Stephanie Gilmore (AUS)



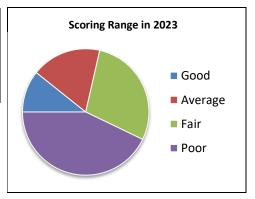
Bio Information				
35				
5"10 (178cm)				
147.4lbs (67kg)				
Regular				
Kingscliff, NSW				
2022, 2018, 2014, 2012, 2010, 2009,				
2008, 2007				

2023 CT Stats					
Rank	11				
Total Heat Wins	2				
Average Heat Score	8.93				
Highest Heat Score	14.17 - Round 3, Hurley Pro Sunset Beach v Zoe McDougall				
Best Wave	7.50 - Round 3, Hurley Pro Sunset Beach v Zoe McDougall				
Best Finish	5th - Hurley Pro Sunset Beach				

	Career CT Stats
Years on Tour	16 (2005-2023)
Total Heat Wins	306
Average Heat Score	13.41
Highest Heat Score	19.77 - Round 2, Roxy Pro Gold Coast 2016 v Coco Ho
Total Events	132
Best Finish - 33 Titles	1st - Surf City El Salvador Pro 20221st - Corona Open Mexico presented byQuiksilver 2020-211st - Corona Bali Protected 20191st - Rip Curl Women's Pro Bells Beach 20181st - Oi Rio Women's Pro 20181st - Corona Open J-Bay 20181st - Corona Open J-Bay 20181st - Corona Open J-Bay 20171st - Roxy Pro Gold Coast 20171st - Roxy Pro Gold Coast 20141st - Cascais Women's Pro 20141st - Cascais Women's Pro 20141st - Cascais Women's Pro 20141st - Roxy Pro Gold Coast 20121st - Roxy Pro Gold Coast 20101st - Roxy Pro France 20111st - Roxy Pro Gold Coast 20101st - Rip Curl Pro Bells Beach 20101st - Rip Curl Pro Bells Beach 20101st - Rip Curl Search 20101st - Rip Curl Search 20101st - Roxy Pro Gold Coast 20091st - Roxy Pro Gold Coast 20091st - Rip Curl Pro Mademoiselle 20081st - Rip Curl Pro Mademoiselle 20081st - Rip Curl Women's Pro Bells Beach 20081st - Roxy Pro Sunset Beach 20081st - Rip Curl Women's Pro Bells Beach 20071st - NAB Beachley Classic 20071st - NAB Beachley Classic 20071st - Billabong Pro 20071st - Havaianas Beachley Classic 20061st - Roxy Pro Gold Coast 2005

	2023 CT Finishes									
Billabong Pro Pipeline	Hurley Pro Sunset Beach	MEO Rip Curl Pro Portugal	Rip Curl Pro Bells Beach	Margaret River Pro	Surf Ranch Pro	Surf City El Salvador Pro	VIVO Rio Pro Presented By Corona	Corona Open J- Bay	SHISEIDO Tahiti Pro Presented By Outerknown	Rip Curl WSL Finals
17th	5th	-	-	-	-	-	-	-	-	-

Scoring Range in 2023								
Range Waves Caught Percentage of Total Waves Caught								
Good (6.0-7.9)	3	10%						
Average (4.0-5.9)	5	17%						
Fair (2.0-3.9)	8	28%						
Poor (0-1.9)	12	42%						



Career Finishes at Peniche					
Year Round Finish					
2022	Semi-Finals				
2019	Quarter-Finals				
2010	Winner				
2009 Quarter-Final					

#### Brisa Hennessy (CRI)



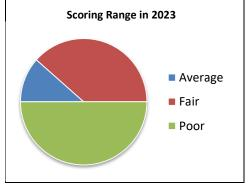
Bio Information			
Age	23		
Height	0"0 (-1cm)		
Weight	-2.2lbs (-1kg)		
Stance	Regular		
Hometown	Kailua, Oahu		
World CT Titles	-		

2023 CT Stats				
Rank	6			
Total Heat Wins	3			
Average Heat Score 6.87				
Highest Heat Score	8.50 - Round 1, Hurley Pro Sunset Beach v			
	Courtney Conlogue, Sally Fitzgibbons			
Best Wave	5.00 - Round 1, Hurley Pro Sunset Beach v			
Best Wave	Courtney Conlogue, Sally Fitzgibbons			
Best Finish	5th - Billabong Pro Pipeline			
DESCHINISH	5th - Hurley Pro Sunset Beach			

Career CT Stats				
Years on Tour	4 (2016-2023)			
Total Heat Wins	14			
Average Heat Score	9.46			
Highest Heat Score	15.83 - Round 4, Maui Women's Pro 2017 v Coco Ho			
Total Events	33			
Best Finish	1st - Hurley Pro Sunset Beach 2022			

	2023 CT Finishes									
Billabong Pro Pipeline	Hurley Pro Sunset Beach	MEO Rip Curl Pro Portugal	Rip Curl Pro Bells Beach	Margaret River Pro	Surf Ranch Pro	Surf City El Salvador Pro	VIVO Rio Pro Presented By Corona	Corona Open J- Bay	SHISEIDO Tahiti Pro Presented By Outerknown	Rip Curl WSL Finals
5th	5th	-	-	-	-	-	-	-	-	-

Scoring Range in 2023					
Range Waves Caught Percentage of Total Waves Caught					
Average (4.0-5.9)	3	11%			
Fair (2.0-3.9)	10	38%			
Poor (0-1.9)	13	50%			



Career Finishes at Peniche				
Year Round Finish				
2022	Round 3			
2019	Round 3			

## Yolanda Hopkins (POR)



Bio Information			
Age	25		
Height	-		
Weight	-		
Stance	Regular		
Hometown	Vilamoura		
World CT Titles	-		

	2023 CT Stats	Career CT Stats		
Rank	-	Years on Tour	-	
Total Heat Wins	-	Total Heat Wins	-	
Average Heat Score	-	Average Heat Score	-	
Highest Heat Score	-	Highest Heat Score	-	
Best Wave	-	Total Events	-	
Best Finish	-	Best Finish	-	

	2023 CT Finishes									
Billabong Pro Pipeline	Hurley Pro Sunset Beach	MEO Rip Curl Pro Portugal	Rip Curl Pro Bells Beach	Margaret River Pro	Surf Ranch Pro	Surf City El Salvador Pro	VIVO Rio Pro Presented By Corona	Corona Open J- Bay	SHISEIDO Tahiti Pro Presented By Outerknown	Rip Curl WSL Finals
-	-	-	-	-	-	-	-	-	-	-

Career Finishes at Peniche				
Year Round Finish				
CT Debut at this Event				

#### Caroline Marks (USA)



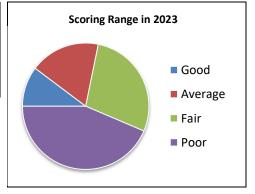
Bio Information			
Age	21		
Height	-		
Weight	-		
Stance	Goofy		
Hometown	Melbourne, Florida		
World CT Titles	-		

2023 CT Stats				
Rank	5			
Total Heat Wins	4			
Average Heat Score	9.16			
Highest Heat Score	13.10 - Semi-Finals, Hurley Pro Sunset Beach v Gabriela Bryan			
Best Wave	7.50 - Final, Hurley Pro Sunset Beach v Molly Picklum			
Best Finish	2nd - Hurley Pro Sunset Beach			

Career CT Stats				
Years on Tour	5 (2015-2023)			
Total Heat Wins	33			
Average Heat Score	10.22			
Highest Heat Score	17.60 - Round 3, Margaret River Pro 2019 v Paige Hareb			
Total Events	36			
Best Finish - 3 Titles	1st - Rip Curl Narrabeen Classic presented by Corona 2020-21 1st - Boost Mobile Pro Gold Coast 2019 1st - MEO Rip Curl Pro 2019			

	2023 CT Finishes									
Billabong Pro Pipeline	Hurley Pro Sunset Beach	MEO Rip Curl Pro Portugal	Rip Curl Pro Bells Beach	Margaret River Pro	Surf Ranch Pro	Surf City El Salvador Pro	VIVO Rio Pro Presented By Corona	Corona Open J- Bay	SHISEIDO Tahiti Pro Presented By Outerknown	Rip Curl WSL Finals
9th	2nd	-	-	-	-	-	-	-	-	-

Scoring Range in 2023					
Range	Waves Caught	Percentage of Total Waves Caught			
Good (6.0-7.9)	4	10%			
Average (4.0-5.9)	7	17%			
Fair (2.0-3.9)	11	28%			
Poor (0-1.9)	17	43%			



Career Finishes at Peniche		
Year	Round Finish	
2019	Winner	

## Sophie McCulloch (AUS)



Bio Information			
Age	24		
Height	-		
Weight	-		
Stance	Regular		
Hometown			
World CT Titles	-		

	2023 CT Stats	Career CT Stats		
Rank	20	Years on Tour	1 (2023-2023)	
Total Heat Wins	-	Total Heat Wins	-	
Average Heat Score		Average Heat Score	-	
Highest Heat Score	-	Highest Heat Score	-	
Best Wave	-	Total Events	-	
Best Finish	INJ- Billabong Pro Pipeline INJ - Hurley Pro Sunset Beach	Best Finish	-	

	2023 CT Finishes									
Billabong Pro Pipeline	Hurley Pro Sunset Beach	MEO Rip Curl Pro Portugal	Rip Curl Pro Bells Beach	Margaret River Pro	Surf Ranch Pro	Surf City El Salvador Pro	VIVO Rio Pro Presented By Corona	Corona Open J- Bay	SHISEIDO Tahiti Pro Presented By Outerknown	Rip Curl WSL Finals
INJ	INJ	-	-	-	-	-	-	-	-	-

Career Finishes at Peniche			
Year Round Finish			
CT Debut at this Event			

#### Carissa Moore (HAW)



Bio Information				
Age	30			
Height	5"6 (170cm)			
Weight	138.6lbs (63kg)			
Stance	Regular			
Hometown	Honolulu, Oahu			
World CT Titles	2020-21, 2019, 2015, 2013, 2011			

	2023 CT Stats
Rank	1
Total Heat Wins	6
Average Heat Score	10.16
	12.17 - Semi-Finals, Billabong Pro Pipeline v
Highest Heat Score	Bettylou Sakura Johnson
Best Wave	8.00 - Semi-Finals, Billabong Pro Pipeline v
Dest wave	Bettylou Sakura Johnson
Best Finish	1st - Billabong Pro Pipeline

	Career CT Stats
Years on Tour	15 (2005-2023)
Total Heat Wins	276
Average Heat Score	13.56
Highest Heat Score	19.50 - Final, Target Maui Pro 2015 v Sally Fitzgibbons 19.50 - Round 3, Roxy Pro Gold Coast 2014 v Pauline Ado, Malia Manuel
Total Events	117
Best Finish - 26 Titles	1st - Billabong Pro Pipeline 20231st - Oi Rio Pro 20221st - Rip Curl Newcastle Cup presented byCorona 2020-211st - Corona J-Bay Open 20191st - Roxy Pro France 20191st - Surf Ranch Lemoore 20181st - Beachwaver Maui Women's Pro 20181st - Roxy Pro France 20171st - Roxy Pro France 20161st - Swatch Women's Pro 20151st - Target Maui Pro 20151st - Rip Curl Women's Pro Bells Beach 20151st - Rip Curl Women's Pro Bells Beach 20141st - Rip Curl Women's Pro Bells Beach 20131st - Rip Curl Women's Pro Bells Beach 20141st - Rip Curl Women's Pro Bells Beach 20131st - Rip Curl Women's Pro Bells Beach 20141st - Rip Curl Women's Pro Bells Beach 20131st - Sillabong Rio Pro 20131st - Cascais Girls Pro 20131st - Commonwealth Bank Beachley Classic20111st - TSB Bank NZ Surf Festival 20101st - Rip Curl Pro Portugal 20101st - Gidget Pro Sunset Beach 2009

	2023 CT Finishes									
Billabong Pro Pipeline	Hurley Pro Sunset Beach	MEO Rip Curl Pro Portugal	Rip Curl Pro Bells Beach	Margaret River Pro	Surf Ranch Pro	Surf City El Salvador Pro	VIVO Rio Pro Presented By Corona	Corona Open J- Bay	SHISEIDO Tahiti Pro Presented By Outerknown	Rip Curl WSL Finals
1st	5th	-	-	-	-	-	-	-	-	-

Scoring Range in 2023					
Range	Waves Caught	Percentage of Total Waves Caught			
Excellent (8.0-10)	1	2%			
Good (6.0-7.9)	3	8%			
Average (4.0-5.9)	9	25%			
Fair (2.0-3.9)	8	22%			
Poor (0-1.9)	15	41%			



Career Finishes at Peniche			
Year	Round Finish		
2022	Semi-Finals		
2019	Semi-Finals		
2010	Winner		

#### Isabella Nichols (AUS)



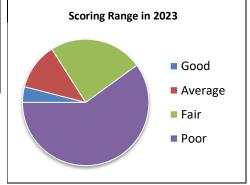
Bio Information		
Age	25	
Height	-	
Weight	-	
Stance	Regular	
Hometown	Coolum Beach, QLD	
World CT Titles	-	

2023 CT Stats		
Rank	12	
Total Heat Wins	1	
Average Heat Score	5.86	
Highest Heat Score	10.80 - Round 3, Hurley Pro Sunset Beach v Molly Picklum	
Best Wave	6.17 - Round 2, Hurley Pro Sunset Beach v Courtney Conlogue, Caitlin Simmers	
Best Finish	9th - Billabong Pro Pipeline 9th - Hurley Pro Sunset Beach	

Career CT Stats		
Years on Tour	4 (2016-2023)	
Total Heat Wins	2	
Average Heat Score	9.24	
Highest Heat Score	12.56 - Round 2, Rip Curl Women's Pro Bells Beach 2017 v Courtney Conlogue	
Total Events	22	
Best Finish	1st - Margaret River Pro 2022	

	2023 CT Finishes									
Billabong Pro Pipeline	Hurley Pro Sunset Beach	MEO Rip Curl Pro Portugal	Rip Curl Pro Bells Beach	Margaret River Pro	Surf Ranch Pro	Surf City El Salvador Pro	VIVO Rio Pro Presented By Corona	Corona Open J- Bay	SHISEIDO Tahiti Pro Presented By Outerknown	Rip Curl WSL Finals
9th	9th	-	-	-	-	-	-	-	-	-

Scoring Range in 2023					
Range	Waves Caught	Percentage of Total Waves Caught			
Good (6.0-7.9)	1	4%			
Average (4.0-5.9)	3	12%			
Fair (2.0-3.9)	6	24%			
Poor (0-1.9)	15	60%			



Career Finishes at Peniche		
Year	Round Finish	
2022	Round 3	

## Lakey Peterson (USA)



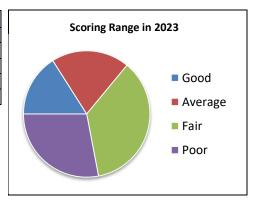
Bio Information		
Age	28	
Height	5"6 (170cm)	
Weight	129.8lbs (59kg)	
Stance	Regular	
Hometown	Santa Barbara, California	
World CT Titles	-	

2023 CT Stats		
Rank	7	
Total Heat Wins	2	
Average Heat Score	9.79	
Highest Heat Score	13.33 - Semi-Finals, Billabong Pro Pipeline v Tyler Wright	
Best Wave	7.00 - Semi-Finals, Billabong Pro Pipeline v Tyler Wright	
Best Finish	3rd - Billabong Pro Pipeline	

Career CT Stats		
Years on Tour	10 (2011-2023)	
Total Heat Wins	134	
Average Heat Score	12.70	
Highest Heat Score	19.76 - Quarter-Finals, Nike US Open of Surfing 2012 v Sage Erickson	
Total Events	85	
Best Finish - 5 Titles	1st - Margaret River Pro 2019 1st - Freshwater Pro 2019 1st - Roxy Pro Gold Coast 2018 1st - Corona Bali Protected 2018 1st - Nike US Open of Surfing 2012	

	2023 CT Finishes									
Billabong Pro Pipeline	Hurley Pro Sunset Beach	MEO Rip Curl Pro Portugal	Rip Curl Pro Bells Beach	Margaret River Pro	Surf Ranch Pro	Surf City El Salvador Pro	VIVO Rio Pro Presented By Corona	Corona Open J- Bay	SHISEIDO Tahiti Pro Presented By Outerknown	Rip Curl WSL Finals
3rd	9th	-	-	-	-	-	-	-	-	-

Scoring Range in 2023				
Range	Waves Caught	Percentage of Total Waves Caught		
Good (6.0-7.9)	4	16%		
Average (4.0-5.9)	5	20%		
Fair (2.0-3.9)	9	36%		
Poor (0-1.9)	7	28%		



Career Finishes at Peniche				
Year	Round Finish			
2022	Final			
2019	Final			

## Molly Picklum (AUS)



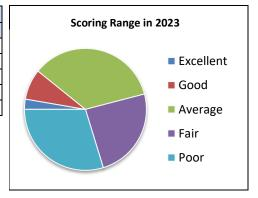
Bio Information		
Age	20	
Height	5"4 (165cm)	
Weight	136.4lbs (62kg)	
Stance	Regular	
Hometown	Gosford, NSW	
World CT Titles	-	

2023 CT Stats		
Rank	1	
Total Heat Wins	7	
Average Heat Score	10.72	
Highest Heat Score	12.34 - Semi-Finals, Hurley Pro Sunset Beach v Tyler Wright	
Best Wave	8 - Round 1, Billabong Pro Pipeline v Courtney Conlogue, Tyler Wright	
Best Finish	1st - Hurley Pro Sunset Beach	

Career CT Stats		
Years on Tour	1 (2023-2023)	
Total Heat Wins	7	
Average Heat Score	10.72	
Highest Heat Score	12.34 - Semi-Finals, Hurley Pro Sunset Beach 2023 v Tyler Wright	
Total Events	7	
Best Finish	1st - Hurley Pro Sunset Beach 2023	

	2023 CT Finishes									
Billabong Pro Pipeline	Hurley Pro Sunset Beach	MEO Rip Curl Pro Portugal	Rip Curl Pro Bells Beach	Margaret River Pro	Surf Ranch Pro	Surf City El Salvador Pro	VIVO Rio Pro Presented By Corona	Corona Open J- Bay	SHISEIDO Tahiti Pro Presented By Outerknown	Rip Curl WSL Finals
5th	1st	-	-	-	-	-	-	-	-	-

Scoring Range in 2023					
Range	Waves Caught	Percentage of Total Waves Caught			
Excellent (8.0-10)	1	2%			
Good (6.0-7.9)	3	8%			
Average (4.0-5.9)	13	35%			
Fair (2.0-3.9)	9	24%			
Poor (0-1.9)	11	29%			



Career Finishes at Peniche		
Year	Round Finish	
2022	Round 3	

#### Bettylou Sakura Johnson (HAW)



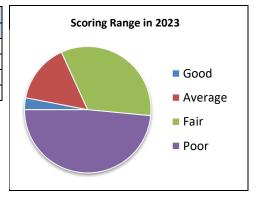
Bio Information		
Age	17	
Height	-	
Weight	-	
Stance	Regular	
Hometown		
World CT Titles	-	

2023 CT Stats		
Rank	7	
Total Heat Wins	3	
Average Heat Score	7.39	
Highest Heat Score	9.27 - Round 1, Hurley Pro Sunset Beach v Tyler Wright, Caitlin Simmers	
Best Wave	6.50 - Round 1, Billabong Pro Pipeline v Carissa Moore, Alyssa Spencer	
Best Finish	3rd - Billabong Pro Pipeline	

Career CT Stats		
Years on Tour	1 (2023-2023)	
Total Heat Wins	3	
Average Heat Score	7.39	
Highest Heat Score	9.27 - Round 1, Hurley Pro Sunset Beach 2023 v Tyler Wright, Caitlin Simmers	
Total Events	8	
Best Finish	-	

				2	023 CT Finis	hes				
Billabong Pro Pipeline	Hurley Pro Sunset Beach	MEO Rip Curl Pro Portugal	Rip Curl Pro Bells Beach	Margaret River Pro	Surf Ranch Pro	Surf City El Salvador Pro	VIVO Rio Pro Presented By Corona	Corona Open J- Bay	SHISEIDO Tahiti Pro Presented By Outerknown	Rip Curl WSL Finals
3rd	9th	-	-	-	-	-	-	-	-	-

Scoring Range in 2023					
Range	Waves Caught	Percentage of Total Waves Caught			
Good (6.0-7.9)	1	3%			
Average (4.0-5.9)	5	15%			
Fair (2.0-3.9)	11	33%			
Poor (0-1.9)	16	48%			



Career Finishes at Peniche		
Year	Round Finish	
2022	Round 2	

#### Caitlin Simmers (USA)



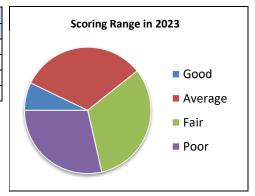
Bio Information		
Age	17	
Height	-	
Weight	-	
Stance	Regular	
Hometown	Oceanside, California	
World CT Titles	-	

2023 CT Stats			
Rank	9		
Total Heat Wins	2		
Average Heat Score	8.58		
Highest Heat Score	12.67 - Round 2, Billabong Pro Pipeline v Stephanie Gilmore, Alyssa Spencer		
Best Wave	7.00 - Round 2, Billabong Pro Pipeline v Stephanie Gilmore, Alyssa Spencer		
Best Finish	5th - Hurley Pro Sunset Beach	] [	

Career CT Stats			
Years on Tour	1 (2023-2023)		
Total Heat Wins	2		
Average Heat Score	8.58		
Highest Heat Score	12.67 - Round 2, Billabong Pro Pipeline 2023 v Stephanie Gilmore, Alyssa Spencer		
Total Events	3		
Best Finish	-		

	2023 CT Finishes									
Billabong Pro Pipeline	Hurley Pro Sunset Beach	MEO Rip Curl Pro Portugal	Rip Curl Pro Bells Beach	Margaret River Pro	Surf Ranch Pro	Surf City El Salvador Pro	VIVO Rio Pro Presented By Corona	Corona Open J- Bay	SHISEIDO Tahiti Pro Presented By Outerknown	Rip Curl WSL Finals
9th	5th	-	-	-	-	-	-	-	-	-

Scoring Range in 2023					
Range	Waves Caught	Percentage of Total Waves Caught			
Good (6.0-7.9)	2	7%			
Average (4.0-5.9)	9	32%			
Fair (2.0-3.9)	9	32%			
Poor (0-1.9)	8	28%			



Career Finishes at Peniche			
Year	Round Finish		
CT Debut at this Event			

## Tatiana Weston-Webb (BRA, HAW(2014-2017))



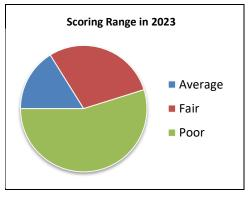
Bio Information		
Age	26	
Height	5"4 (163cm)	
Weight	123.2lbs (56kg)	
Stance	Goofy	
Hometown	Princeville, Kauai	
World CT Titles	-	

ound 3, Billabong Pro Pipeline v Teresa
ound 3, Billabong Pro Pipeline v Teresa
ot

Career CT Stats		
Years on Tour	7 (2014-2023)	
Total Heat Wins	91	
Average Heat Score	11.36	
Highest Heat Score	18.54 - Quarter-Finals, Corona Open J-Bay 2018 v Sage Erickson	
Total Events	74	
Best Finish - 4 Titles	1st - MEO Pro Portugal 2022 1st - Corona Open J-Bay 2022 1st - Boost Mobile Margaret River Pro presented by Corona 2020-21 1st - Vans US Open of Surfing 2016	

	2023 CT Finishes									
Billabong Pro Pipeline	Hurley Pro Sunset Beach	MEO Rip Curl Pro Portugal	Rip Curl Pro Bells Beach	Margaret River Pro	Surf Ranch Pro	Surf City El Salvador Pro	VIVO Rio Pro Presented By Corona	Corona Open J- Bay	SHISEIDO Tahiti Pro Presented By Outerknown	Rip Curl WSL Finals
5th	9th	-	-	-	-	-	-	-	-	-

Scoring Range in 2023							
Range	Waves Caught	Percentage of Total Waves Caught					
Average (4.0-5.9)	5	16%					
Fair (2.0-3.9)	9	29%					
Poor (0-1.9)	17	54%					



Career Finishes at Peniche					
Year	Round Finish				
2022	Winner				
2019	Semi-Finals				

## Tyler Wright (AUS)



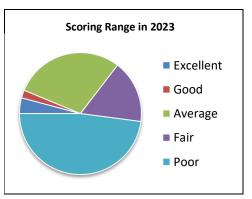
Bio Information					
Age	28				
Height	5"6 (170cm)				
Weight	149.6lbs (68kg)				
Stance	Regular				
Hometown	Culburra Beach, NSW				
World CT Titles	2017, 2016				

2023 CT Stats					
Rank	3				
Total Heat Wins	5				
Average Heat Score	9.11				
Highest Heat Score	13.43 - Semi-Finals, Billabong Pro Pipeline v Lakey Peterson				
Best Wave	8.00 - Quarter-Finals, Hurley Pro Sunset Beach v Stephanie Gilmore 8.00 - Semi-Finals, Billabong Pro Pipeline v Lakey Peterson				
Best Finish	2nd - Billabong Pro Pipeline				

Career CT Stats							
Years on Tour	13 (2008-2023)						
Total Heat Wins	199						
Average Heat Score	12.72						
Highest Heat Score	19.20 - Final, Roxy Pro France 2014 v Courtney Conlogue						
Total Events	91						
Best Finish - 15 Titles	1st - Rip Curl Pro Bells Beach 2022 1st - Maui Pro presented by ROXY 2020-21 1st - Oi Rio Women's Pro 2017 1st - Roxy Pro Gold Coast 2016 1st - Women's Drug Aware Margaret River Pro 2016 1st - Oi Rio Women's Pro 2016 1st - Maui Women's Pro 2016 1st - Swatch Women's Pro 2016 1st - Roxy Pro France 2015 1st - Vans US Open of Surfing 2014 1st - Roxy Pro France 2014 1st - Roxy Pro Gold Coast 2013 1st - Colgate Plax Girls Rio Pro 2013 1st - O'Neill Women's World Cup 2010 1st - Beachley Classic 2008						

	2023 CT Finishes									
Billabong Pro Pipeline	Hurley Pro Sunset Beach	MEO Rip Curl Pro Portugal	Rip Curl Pro Bells Beach	Margaret River Pro	Surf Ranch Pro	Surf City El Salvador Pro	VIVO Rio Pro Presented By Corona	Corona Open J- Bay	SHISEIDO Tahiti Pro Presented By Outerknown	Rip Curl WSL Finals
2nd	3rd	-	-	-	-	-	-	-	-	-

Scoring Range in 2023							
Range	Waves Caught	Percentage of Total Waves Caught					
Excellent (8.0-10)	2	4%					
Good (6.0-7.9)	1	2%					
Average (4.0-5.9)	14	29%					
Fair (2.0-3.9)	8	16%					
Poor (0-1.9)	23	47%					



Career Finishes at Peniche					
Year Round Finish					
2022	Quarter-Finals				