

Event Notes – WSL Stop #7 SURF CITY EL SALVADOR PRO PRESENTED BY CORONA

Friday 9 June, 2023 – Sunday 18 June, 2023

Men's Championship Tour LEADERBOARD 2023

Develo		Newse	6	Delinte						Tour Stop					
Rank	+/-	Name	Country	Points	1	2	3	4	5	6	7	8	9	10	11
1	+3	Griffin Colapinto	USA	35090	17	2	5	5	2	1	-	-	-	-	-
2	-1	Joao Chianca	BRA	33000	3	3	1	9	3	5	-	-	-	-	-
3	-1	Filipe Toledo	BRA	31660	5	1	17	3	5	3	-	-	-	-	-
4	+1	Ethan Ewing	AUS	28895	17	5	9	1	5	3	-	-	-	-	-
5	-2	Jack Robinson	AUS	26545	1	3	2	17	INJ	17	-	-	-	-	-
6	+1	Gabriel Medina	BRA	24705	9	9	9	9	1	5	-	-	-	-	-
7	-1	John John Florence	HAW	23555	5	9	17	3	3	9	-	-	-	-	-
8	-	Ryan Callinan	AUS	21080	9	17	9	2	9	9	-	-	-	-	-
9	-	Yago Dora	BRA	20790	9	17	3	9	9	5	-	-	-	-	-
10	-	Leonardo Fioravanti	ITA	20515	2	9	17	17	9	5	-	-	-	-	-
11	+5	Italo Ferreira	BRA	19090	17	9	9	17	9	2	-	-	-	-	-
12	-1	Connor O'Leary	AUS	18885	17	33	5	5	5	9	-	-	-	-	-
13	-	Matthew McGillivray	ZAF	17460	33	5	17	5	9	9	-	-	-	-	-
14	-2	Caio Ibelli	BRA	16810	3	5	9	17	17	17	-	-	-	-	-
15	-	Jordy Smith	ZAF	16035	5	17	17	9	9	9	-	-	-	-	-
16	-2	Callum Robson	AUS	15385	9	17	3	33	9	17	-	-	-	-	-
17	+3	Kanoa Igarashi	JAP	12620	17	9	17	9	17	9	-	-	-	-	-
18	-1	Barron Mamiya	HAW	12055	17	17	9	17	5	17	-	-	-	-	-

	-		1			-	-		-	-	1	r	1		
18	-1	Liam O'Brien	AUS	12055	5	17	17	17	9	17	-	-	-	-	-
20	-1	Rio Waida	IND	10990	9	17	5	33	33	17	-	-	-	-	-
21	+6	Kelly Slater	USA	10630	17	9	17	17	17	9	-	-	-	-	-
21	-1	lan Gentil	HAW	10630	9	17	9	17	17	17	-	-	-	-	-
23	-3	Seth Moniz	HAW	9300	9	9	17	17	17	-	-	-	-	-	-
24	-1	Samuel Pupo	BRA	8735	17	17	5	17	17	-	-	-	-	-	-
24	-1	Nat Young	USA	8735	17	5	17	17	17	-	-	-	-	-	-
24	-1	Jackson Baker	AUS	8735	17	17	17	5	17	-	-	-	-	-	-
27	-1	Miguel Pupo	BRA	8235	9	9	17	INJ	INJ	-	-	-	-	-	-
28	-1	Michael Rodrigues	BRA	7310	17	17	17	9	33	-	-	-	-	-	-
29	-	Maxime Huscenot	FRA	6245	17	33	32	9	17	-	-	-	-	-	-
30	-	Kolohe Andino	USA	5320	17	17	32	17	17	-	-	-	-	-	-
30	-	Jake Marshall	USA	5320	17	17	17	33	17	-	-	-	-	-	-
32	-	Carlos Munoz	CRI	4255	17	17	17	33	33	-	-	-	-	-	-
32	-	Ezekiel Lau	HAW	4255	17	33	32	17	17	-	-	-	-	-	-
34	-	Joan Duru	FRA	3320	-	-	9	-	-	-	-	-	-	-	-
34	-	Xavier Huxtable	AUS	3320	-	-	-	9	-	-	-	-	-	-	-
34	+19	Jett Schilling	USA	3320	-	-	-	-	-	9	-	-	-	-	-
37	-1	Morgan Cibilic	AUS	1330	-	-	-	17	-	-	-	-	-	-	-
37	-1	Dylan Moffat	AUS	1330	-	-	-	17	-	-	-	-	-	-	-
37	-1	Eli Hanneman	HAW	1330	-	17	-	-	-	-	-	-	-	-	-
37	-1	Jarvis Earle	AUS	1330	-	-	-	-	17	-	-	-	-	-	-
37	-1	Jerome Forrest	AUS	1330	-	-	-	-	17	-	-	-	-	-	-
37	-1	Owen Wright	AUS	1330	-	-	-	17	-	-	-	-	-	-	-
37	-1	Keanu Asing	HAW	1330	-	17	-	-	-	-	-	-	-	-	-
37	-1	Jacob Willcox	AUS	1330	-	-	-	-	17	-	-	-	-	-	-
37	-1	Reef Heazlewood	AUS	1330	-	-	-	-	17	-	-	-	-	-	-
37	+1 6	Cole Houshmand	USA	1330	-	-	-	-	-	17	-	-	-	-	-
47	-2	Ramzi Boukhiam	MAR	1060	INJ	INJ	INJ	INJ	INJ	-	-	-	-	-	-
47	-2	Jadson Andre	BRA	1060	33	INJ	INJ	INJ	INJ	-	-	-	-	-	-

49	-2	Frederico Morais	POR	265	-	-	32	-	-	-	-	-	-	-	-
49	-2	Jack Thomas	AUS	265	-	-	-	-	33	-	-	-	-	-	-
49	-2	Tiago Carrique	FRA	265	-	-	32	-	-	-	-	-	-	-	-
49	-2	Imaikalani deVault	HAW	265	33	-	-	-	-	-	-	-	-	-	-
49	-2	Kai Lenny	HAW	265	-	33	-	-	-	-	-	-	-	-	-
49	-2	Joshua Moniz	HAW	265	33	-	-	-	-	-	-	-	-	-	-

FIXTURES & RESULTS 2023

Date	Location	Country	Event	Winner	Runner-Up
Jan 29-Feb 10	Banzai Pipeline	Hawaii	Billabong Pro Pipeline	Jack Robinson	Leonardo Fioravanti
Feb 12-23	Sunset Beach	Hawaii	Hurley Pro Sunset Beach	Filipe Toledo	Griffin Colapinto
Mar 08-16	Peniche	Portugal	MEO Rip Curl Pro Portugal	Joao Chianca	Jack Robinson
Apr 04-14	Bells Beach	Australia	Rip Curl Pro Bells Beach	Ethan Ewing	Ryan Callinan
Apr 20-30	Margaret River Main Break	Australia	Western Australia Margaret River Pro	Gabriel Medina	Griffin Colapinto
May 27-28	Surf Ranch	USA	Surf Ranch Pro	Griffin Colapinto	Italo Ferreira
Jun 09-18	Punta Roca	El Salvador	Surf City El Salvador Pro Presented by Corona	-	-
Jun 23-Jul 01	Saquarema	Brazil	VIVO Rio Pro presented by Corona	-	-
Jul 13-22	Jeffery's Bay	South Africa	Corona Open J- Bay	-	-
Aug 11-20	Teahupoo	Tahiti	SHISEIDO Tahiti Pro Presented by Outerknown	-	-
Sep 07-15	Lower Trestles	USA	Rip Curl WSL Finals	-	-

PAST WORLD CHAMPIONS (1976-2022)

Season	Winner	Country
1976	Peter Townend	Australia
1977	Shaun Tomson	South Africa
1978	Wayne Bartholomew	Australia
1979	Mark Richards	Australia
1980	Mark Richards	Australia
1981	Mark Richards	Australia
1982	Mark Richards	Australia
1983-84	Tom Carroll	Australia
1984-85	Tom Carroll	Australia
1985-86	Tom Curren	USA
1986-87	Tom Curren	USA
1987-88	Damien Hardman	Australia
1988	Barton Lynch	Australia
1989	Martin Potter	Great Britain
1990	Tom Curren	USA
1991	Damien Hardman	Australia
1992	Kelly Slater	USA
1993	Derek Ho	Hawaii
1994	Kelly Slater	USA
1995	Kelly Slater	USA
1996	Kelly Slater	USA
1997	Kelly Slater	USA
1998	Kelly Slater	USA
1999	Mark Occhilupo	Australia
2000	Sunny Garcia	Hawaii
2001	CJ Hobgood	USA
2002	Andy Irons	Hawaii
2003	Andy Irons	Hawaii
2004	Andy Irons	Hawaii
2005	Kelly Slater	USA
2006	Kelly Slater	USA
2007	Mick Fanning	Australia
2008	Kelly Slater	USA
2009	Mick Fanning	Australia
2010	Kelly Slater	USA
2011	Kelly Slater	USA
2012	Joel Parkinson	Australia
2013	Mick Fanning	Australia
2014	Gabriel Medina	Brazil
2015	Adriano de Souza	Brazil
2016	John John Florence	Hawaii
2017	John John Florence	Hawaii
2018	Gabriel Medina	Brazil
2019	Italo Ferreira	Brazil
2020-21	Gabriel Medina	Brazil
2022	Filipe Toledo	Brazil

PUNTA ROCA EVENT HISTORY (2022)

-

Season	Winner	Country	Stance	Score	Runner-Up
2022	Griffin Colapinto	USA	Regular	17.00	Filipe Toledo

EVENT APPEARANCE RECORDS (2022-2022)

Total Events	Surfer	Span
1	Jadson Andre	2022-2022
1	Kolohe Andino	2022-2022
1	Italo Ferreira	2022-2022
1	Caio Ibelli	2022-2022
1	Kanoa Igarashi	2022-2022
1	Gabriel Medina	2022-2022
1	Miguel Pupo	2022-2022
1	Jordy Smith	2022-2022
1	Filipe Toledo	2022-2022
1	Nat Young	2022-2022
1	Connor O'Leary	2022-2022
1	Ethan Ewing	2022-2022
1	Jack Robinson	2022-2022
1	Samuel Pupo	2022-2022
1	Yago Dora	2022-2022
1	Carlos Munoz	2022-2022
1	Griffin Colapinto	2022-2022
1	Barron Mamiya	2022-2022
1	Matthew McGillivray	2022-2022
1	Josh Burke	2022-2022
1	Callum Robson	2022-2022
1	Jackson Baker	2022-2022
1	Jake Marshall	2022-2022
1	Bryan Perez	2022-2022

WSL 2023 CT SEASON LEADERS

Average Heat Score				
Surfer	Average			
John John Florence	13.65			
Griffin Colapinto	13.42			
Gabriel Medina	13.20			
Joao Chianca	13.00			
Jacob Willcox	12.98			
Ethan Ewing	12.94			
Reef Heazlewood	12.90			
Jack Robinson	12.63			
Italo Ferreira	12.40			
Filipe Toledo	12.39			

Hi	ghest Scoring	Heat
Surfer	Heat Score	Event
John John Florence	19.33	Billabong Pro Pipeline
John John Florence	17.93	Western Australia Margaret
		River Pro
Griffin Colapinto	17.90	Hurley Pro Sunset Beach
Griffin Colapinto	17.77	Surf Ranch Pro
Filipe Toledo	17.74	Hurley Pro Sunset Beach
Joao Chianca	17.57	MEO Rip Curl Pro Portugal
Italo Ferreira	17.53	Western Australia Margaret
		River Pro
Gabriel Medina	17.50	Western Australia Margaret
		River Pro
Griffin Colapinto	17.50	Western Australia Margaret
		River Pro
Italo Ferreira	17.27	Surf Ranch Pro

Average Wave Score				
Surfer	Average			
Cole Houshmand	6.35			
Jett Schilling	5.27			
Jacob Willcox	5.09			
Ethan Ewing	4.42			
Griffin Colapinto	4.02			
John John Florence	3.96			
Italo Ferreira	3.94			
Leonardo Fioravanti	3.92			
Filipe Toledo	3.82			
Matthew McGillivray	3.79			

Most Total Heat Wins				
Surfer	Heat Wins			
Griffin Colapinto	20			
Joao Chianca	18			
Ethan Ewing	16			
Filipe Toledo	16			
Jack Robinson	15			
Gabriel Medina	14			
John John Florence	13			
Leonardo Fioravanti	11			
Yago Dora	11			
Ryan Callinan	10			

Total Waves Caught				
Surfer	Total Waves			
Joao Chianca	177			
Griffin Colapinto	158			
Gabriel Medina	155			
Filipe Toledo	139			
Yago Dora	136			
Caio Ibelli	125			
Jack Robinson	124			
John John Florence	123			
Ryan Callinan	123			
Italo Ferreira	114			

Highest Scoring Wave							
Surfer	Heat Score	Event					
Callum Robson	10.00	Round 2, Heat 4, Wave 3, MEO					
		Rip Curl Pro Portugal					
John John Florence	9.93	Round 4,Heat 8,Wave					
		2,Billabong Pro Pipeline					
Callum Robson	9.57	Quarter-Finals, Heat 2, Wave					
		3,MEO Rip Curl Pro Portugal					
Gabriel Medina	9.50	Final, Heat 1, Wave 3, Western					
		Australia Margaret River Pro					
Griffin Colapinto	9.50	Round 4, Heat 8, Wave 10, MEO					
		Rip Curl Pro Portugal					
Filipe Toledo	9.47	Final, Heat 1, Wave 5, Hurley Pro					
		Sunset Beach					
Joao Chianca	9.43	Semi-Finals,Heat 1,Wave 9,ME0					
		Rip Curl Pro Portugal					
John John Florence	9.43	Round 8, Heat 8, Wave 6, Western					
		Australia Margaret River Pro					
John John Florence	9.40	Round 4,Heat 8,Wave					
		4,Billabong Pro Pipeline					
Yago Dora	9.37	Qualifying Round, Heat 4, Wave					
		4,Surf Ranch Pro					

Highest % of Excellent Scores of total waves caught					
Surfer	Excellent Scores (8.0 – 10.0)				
Cole Houshmand	20%				
Griffin Colapinto	12%				
Dylan Moffat	11%				
Filipe Toledo	10%				
Italo Ferreira	10%				
John John Florence	9%				
Joao Chianca	7%				
Kanoa Igarashi	6%				
Ethan Ewing	6%				
Reef Heazlewood	5%				

2023 SURFERS BIOS

Ryan Callinan (AUS)



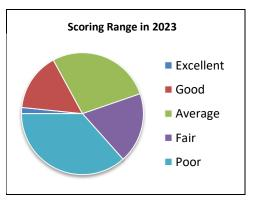
Bio Information					
Age 31					
Height 5"10 (180cm)					
Weight	171.6lbs (78kg)				
Stance	Goofy				
Hometown	Newcastle, NSW				
World CT Titles	-				

2023 CT Stats					
Rank	8				
Total Heat Wins	10				
Average Heat Score	11.47				
Highest Heat Score	15.30 - Semi-Finals, Rip Curl Pro Bells Beach v John John Florence				
Best Wave	8.50 - Semi-Finals, Rip Curl Pro Bells Beach v John John Florence				
Best Finish	2nd - Rip Curl Pro Bells Beach				

Career CT Stats					
Years on Tour	7 (2013-2023)				
Total Heat Wins	48				
Average Heat Score	11.56				
Highest Heat Score	18.53 - Round 4, Quiksilver Pro France 2018 v Adriano de Souza, Willian Cardoso				
Total Events	43				
Best Finish	-				

	2023 CT Finishes									
Billabong Pro Pipeline	Hurley Pro Sunset Beach	MEO Rip Curl Pro Portugal	Rip Curl Pro Bells Beach	Western Australia Margaret River Pro	Surf Ranch Pro	Surf City El Salvador Pro Presented by Corona	VIVO Rio Pro presented by Corona	Corona Open J- Bay	SHISEIDO Tahiti Pro Presented by Outerknown	Rip Curl WSL Finals
9th	17th	9th	2nd	9th	9th	-	-	-	-	-

Scoring Range in 2023						
Range	Waves Caught	Percentage of Total Waves Caugh				
Excellent (8.0-10)	2	1%				
Good (6.0-7.9)	19	15%				
Average (4.0-5.9)	34	27%				
Fair (2.0-3.9)	23	18%				
Poor (0-1.9)	45	36%				



Career Finishes at Punta Roca						
Year Round Finish						
CT Debut a	CT Debut at this Event					

Joao Chianca (BRA)



Bio Information				
22				
-				
-				
Regular				
-				

2023 CT Stats					
Rank	2				
Total Heat Wins	18				
Average Heat Score	13				
Highest Heat Score	17.57 - Final, MEO Rip Curl Pro Portugal v Jack Robinson				
Best Wave	9.43 - Semi-Finals, MEO Rip Curl Pro Portugal v Callum Robson				
Best Finish	1st - MEO Rip Curl Pro Portugal				

Career CT Stats					
Years on Tour	2 (2022-2023)				
Total Heat Wins	22				
Average Heat Score	12.59				
Highest Heat Score	17.73 - Round 3, Rip Curl Pro Bells Beach 2022 v John John Florence				
Total Events	12				
Best Finish	1st - MEO Rip Curl Pro Portugal 2023				

	2023 CT Finishes									
Billabong Pro Pipeline	Hurley Pro Sunset Beach	MEO Rip Curl Pro Portugal	Rip Curl Pro Bells Beach	Western Australia Margaret River Pro	Surf Ranch Pro	Surf City El Salvador Pro Presented by Corona	VIVO Rio Pro presented by Corona	Corona Open J- Bay	SHISEIDO Tahiti Pro Presented by Outerknown	Rip Curl WSL Finals
3rd	3rd	1st	9th	3rd	5th	-	-	-	-	-

Scoring Range in 2023							
Range	Waves Caught	Percentage of Total Waves Caught					
Excellent (8.0-10)	13	7%					
Good (6.0-7.9)	39	22%					
Average (4.0-5.9)	33	18%					
Fair (2.0-3.9)	21	11%					
Poor (0-1.9)	71	40%					



Career Finishes at Punta Roca				
Year Round Finish				
CT Debut a	at this Event			

Griffin Colapinto (USA)



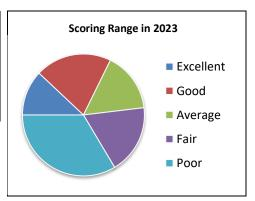
Bio Information				
Age	24			
Height	5"10 (178cm)			
Weight	165lbs (75kg)			
Stance	Regular			
Hometown	San Clemente, California			
World CT Titles	-			

2023 CT Stats					
Rank	1				
Total Heat Wins	20				
Average Heat Score	13.42				
Highest Heat Score	17.90 - Semi-Finals, Hurley Pro Sunset Beach v Jack Robinson				
Best Wave	9.50 - Round 4, MEO Rip Curl Pro Portugal v Gabriel Medina				
Best Finish	1st - Surf Ranch Pro				

Career CT Stats				
Years on Tour	5 (2018-2023)			
Total Heat Wins	72			
Average Heat Score	12.24			
Highest Heat Score	18.10 - Round 3, Tahiti Pro Teahupo'o 2019 v Ryan Callinan			
Total Events	44			
Best Finish - 3 Titles	1st - Surf Ranch Pro 2023 1st - MEO Pro Portugal 2022 1st - Surf City El Salvador Pro 2022			

	2023 CT Finishes									
Billabong Pro Pipeline	Hurley Pro Sunset Beach	MEO Rip Curl Pro Portugal	Rip Curl Pro Bells Beach	Western Australia Margaret River Pro	Surf Ranch Pro	Surf City El Salvador Pro Presented by Corona	VIVO Rio Pro presented by Corona	Corona Open J- Bay	SHISEIDO Tahiti Pro Presented by Outerknown	Rip Curl WSL Finals
17th	2nd	5th	5th	2nd	1st	-	-	-	-	-

Scoring Range in 2023								
Range Waves Caught Percentage of Total Waves C								
Excellent (8.0-10)	19	12%						
Good (6.0-7.9)	32	20%						
Average (4.0-5.9)	25	15%						
Fair (2.0-3.9)	29	18%						
Poor (0-1.9)	53	33%						



Career Finishes at Punta Roca				
Year Round Finish				
2022	Final			

Yago Dora (BRA)



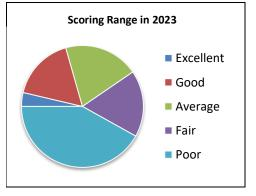
Bio Information				
Age	27			
Height	5"10 (179cm)			
Weight	156.2lbs (71kg)			
Stance	Goofy			
Hometown	Florianópolis, Santa Catarina			
World CT Titles	-			

2023 CT Stats					
Rank	9				
Total Heat Wins	11				
Average Heat Score	11.47				
Highest Heat Score	17.00 - Round 3, Western Australia Margaret River Pro v Nat Young				
Best Wave	9.37 - Qualifying Round, Surf Ranch Pro v Italo Ferreira, Griffin Colapinto, Ian Gentil				
Best Finish	3rd - MEO Rip Curl Pro Portugal				

Career CT Stats					
Years on Tour	6 (2017-2023)				
Total Heat Wins	54				
Average Heat Score	11.92				
Highest Heat Score	18.67 - Round 4, Rip Curl Rottnest Search presented by Corona 2020-21 v Connor O'Leary				
Total Events	42				
Best Finish	-				

	2023 CT Finishes									
Billabong Pro Pipeline	Hurley Pro Sunset Beach	MEO Rip Curl Pro Portugal	Rip Curl Pro Bells Beach	Western Australia Margaret River Pro	Surf Ranch Pro	Surf City El Salvador Pro Presented by Corona	VIVO Rio Pro presented by Corona	Corona Open J- Bay	SHISEIDO Tahiti Pro Presented by Outerknown	Rip Curl WSL Finals
9th	17th	3rd	9th	9th	5th	-	-	-	-	-

Scoring Range in 2023						
Range	Waves Caught	Percentage of Total Waves Caught				
Excellent (8.0-10)	5	3%				
Good (6.0-7.9)	23	16%				
Average (4.0-5.9)	27	19%				
Fair (2.0-3.9)	24	17%				
Poor (0-1.9)	57	41%				



Career Finishes at Punta Roca					
Year Round Finish					
2022	Round 3				

Ethan Ewing (AUS)

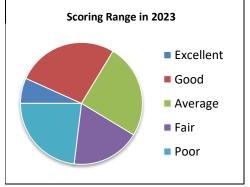


Bio Information					
Age	24				
Height	5"10 (180cm)				
Weight	169.4lbs (77kg)				
Stance	Regular				
Hometown	North Stradbroke Island, QLD				
World CT Titles	-				

	2023 CT Stats	Career CT Stats		
Rank	4	Years on Tour	4 (2017-2023)	
Total Heat Wins	16	Total Heat Wins	49	
Average Heat Score	12.94	Average Heat Score	11.77	
Highest Heat Score	16.67 - Quarter-Finals, Surf Ranch Pro v Gabriel Medina	Highest Heat Score	18.24 - Round 4, Hurley Pro Sunset Beach 2022 v Filipe Toledo	
Best Wave	9.07 - Quarter-Finals, Surf Ranch Pro v Gabriel	Total Events	35	
best wate	Medina	Best Finish - 2 Titles	1st - Rip Curl Pro Bells Beach 2023	
Best Finish	Best Finish 1st - Rip Curl Pro Bells Beach		1st - Corona Open J-Bay 2022	

	2023 CT Finishes									
Billabong Pro Pipeline	Hurley Pro Sunset Beach	MEO Rip Curl Pro Portugal	Rip Curl Pro Bells Beach	Western Australia Margaret River Pro	Surf Ranch Pro	Surf City El Salvador Pro Presented by Corona	VIVO Rio Pro presented by Corona	Corona Open J- Bay	SHISEIDO Tahiti Pro Presented by Outerknown	Rip Curl WSL Finals
17th	5th	9th	1st	5th	3rd	-	-	-	-	-

Scoring Range in 2023							
Range	Percentage of Total Waves Caught						
Excellent (8.0-10)	7	6%					
Good (6.0-7.9)	28	26%					
Average (4.0-5.9)	26	25%					
Fair (2.0-3.9)	19	18%					
Poor (0-1.9)	24	23%					



Career Finishes at Punta Roca					
Year Round Finish					
2022	Quarter-Finals				

Italo Ferreira (BRA)



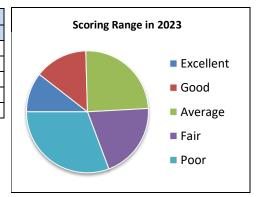
Bio Information				
Age	29			
Height	5"7 (171cm)			
Weight	149.6lbs (68kg)			
Stance	Goofy			
Hometown	Baia Formosa			
World CT Titles	2019			

2023 CT Stats					
Rank	11				
Total Heat Wins	6				
Average Heat Score	12.4				
Highest Heat Score	17.53 - Round 3, Western Australia Margaret River Pro v Kanoa Igarashi				
Best Wave	9.33 - Round 4, MEO Rip Curl Pro Portugal v Yago Dora				
Best Finish	2nd - Surf Ranch Pro				

Career CT Stats						
Years on Tour 8 (2015-2023)						
Total Heat Wins	161					
Average Heat Score 12.96						
Highest Heat Score 18.87 - Final, Corona Bali Protected 2018 Michel Bourez						
Total Events 77						
Best Finish - 7 Titles1st - Rip Curl Newcastle Cup presented by Corona 2020-21 1st - Quiksilver Pro Gold Coast 2019 1st - MEO Rip Curl Pro Portugal 2019 1st - Billabong Pipe Masters 2019 1st - Rip Curl Pro Bells Beach 2018 1st - Corona Bali Protected 2018 1st - MEO Rip Curl Pro Portugal 2018						

	2023 CT Finishes									
Billabong Pro Pipeline	Hurley Pro Sunset Beach	MEO Rip Curl Pro Portugal	Rip Curl Pro Bells Beach	Western Australia Margaret River Pro	Surf Ranch Pro	Surf City El Salvador Pro Presented by Corona	VIVO Rio Pro presented by Corona	Corona Open J- Bay	SHISEIDO Tahiti Pro Presented by Outerknown	Rip Curl WSL Finals
17th	9th	9th	17th	9th	2nd	-	-	-	-	-

Scoring Range in 2023							
Range	Waves Caught	Percentage of Total Waves Caught					
Excellent (8.0-10)	12	10%					
Good (6.0-7.9)	16	14%					
Average (4.0-5.9)	28	24%					
Fair (2.0-3.9)	23	20%					
Poor (0-1.9)	35	30%					



Career Finishes at Punta Roca					
Year Round Finish					
2022	Semi-Finals				

Leonardo Fioravanti (ITA)



Bio Information				
25				
5"10 (180cm)				
154lbs (70kg)				
Regular				
Rome				
-				

2023 CT Stats					
Rank	10				
Total Heat Wins	11				
Average Heat Score	11.08				
Highest Heat Score	16.17 - Quarter-Finals, Surf Ranch Pro v Filipe Toledo				
Best Wave	8.60 - Round 3, Western Australia Margaret River Pro v Ian Gentil				
Best Finish 2nd - Billabong Pro Pipeline					

Career CT Stats					
Years on Tour	8 (2013-2023)				
Total Heat Wins	44				
Average Heat Score	10.68				
Highest Heat Score	16.84 - Round 2, Rip Curl Pro Bells Beach 2017 v Sebastian Zietz				
Total Events	41				
Best Finish	-				

2023 CT Finishes										
Billabong Pro Pipeline	Hurley Pro Sunset Beach	MEO Rip Curl Pro Portugal	Rip Curl Pro Bells Beach	Western Australia Margaret River Pro	Surf Ranch Pro	Surf City El Salvador Pro Presented by Corona	VIVO Rio Pro presented by Corona	Corona Open J- Bay	SHISEIDO Tahiti Pro Presented by Outerknown	Rip Curl WSL Finals
2nd	9th	17th	17th	9th	5th	-	-	-	-	-

Scoring Range in 2023							
Range Waves Caught Percentage of Total Waves Cau							
Excellent (8.0-10)	5	4%					
Good (6.0-7.9)	21	20%					
Average (4.0-5.9)	26	24%					
Fair (2.0-3.9)	24	22%					
Poor (0-1.9)	29	27%					



Career Finishes at Punta Roca				
Year Round Finish				
CT Debut at this Event				

John John Florence (HAW)



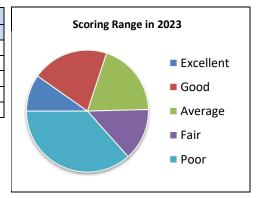
Bio Information				
Age	30			
Height	6"1 (186cm)			
Weight	167.2lbs (76kg)			
Stance	Regular			
Hometown	North Shore, Oahu			
World CT Titles	2017, 2016			

2023 CT Stats				
Rank	7			
Total Heat Wins	13			
Average Heat Score	13.65			
Highest Heat Score	19.33 - Round 4, Billabong Pro Pipeline v Miguel Pupo			
Best Wave	9.93 - Round 4, Billabong Pro Pipeline v Miguel Pupo			
Best Finish	3rd - Rip Curl Pro Bells Beach 3rd - Western Australia Margaret River Pro			

Career CT Stats					
Years on Tour	15 (2008-2023)				
Total Heat Wins	248				
Average Heat Score	14.26				
Highest Heat Score	19.93 - Round 3, Billabong Pro Tahiti 2014 v Sebastian Zietz				
Total Events	95				
Best Finish - 8 Titles	1st - Billabong Pipe Masters presented by Hydro Flask 2020-21 1st - Rip Curl Pro Bells Beach 2019 1st - Margaret River Pro 2019 1st - Drug Aware Margaret River Pro 2017 1st - Oi Rio Pro 2016 1st - MEO Rip Curl Pro Portugal 2016 1st - Quiksilver Pro France 2014 1st - Billabong Rio Pro 2012				

	2023 CT Finishes									
Billabong Pro Pipeline	Hurley Pro Sunset Beach	MEO Rip Curl Pro Portugal	Rip Curl Pro Bells Beach	Western Australia Margaret River Pro	Surf Ranch Pro	Surf City El Salvador Pro Presented by Corona	VIVO Rio Pro presented by Corona	Corona Open J- Bay	SHISEIDO Tahiti Pro Presented by Outerknown	Rip Curl WSL Finals
5th	9th	17th	3rd	3rd	9th	-	-	-	-	-

Scoring Range in 2023							
Range	Waves Caught	Percentage of Total Waves Caught					
Excellent (8.0-10)	12	9%					
Good (6.0-7.9)	25	20%					
Average (4.0-5.9)	24	19%					
Fair (2.0-3.9)	17	13%					
Poor (0-1.9)	45	36%					



Career Finishes at Punta Roca				
Year Round Finish				
CT Debut at this Event				

Ian Gentil (HAW)



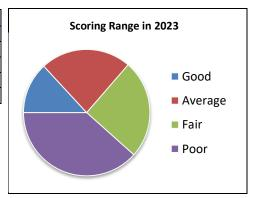
Bio Information				
Age	27			
Height	6"0 (183cm)			
Weight	169.4lbs (77kg)			
Stance	Regular			
Hometown				
World CT Titles	-			

2023 CT Stats				
Rank	21			
Total Heat Wins	4			
Average Heat Score	9.95			
Highest Heat Score	14.34 - Round 2, Hurley Pro Sunset Beach v			
nighest near score	Keanu Asing, Connor O'Leary			
Best Wave	7.67 - Round 2, Hurley Pro Sunset Beach v			
Dest Wave	Keanu Asing , Connor O'Leary			
Best Finish	9th - Billabong Pro Pipeline			
Dest Fillisti	9th - MEO Rip Curl Pro Portugal			

Career CT Stats					
Years on Tour	1 (2023-2023)				
Total Heat Wins	4				
Average Heat Score	9.95				
Highest Heat Score	14.34 - Round 2, Hurley Pro Sunset Beach 2023 v Keanu Asing , Connor O'Leary				
Total Events	6				
Best Finish	-				

	2023 CT Finishes									
Billabong Pro Pipeline	Hurley Pro Sunset Beach	MEO Rip Curl Pro Portugal	Rip Curl Pro Bells Beach	Western Australia Margaret River Pro	Surf Ranch Pro	Surf City El Salvador Pro Presented by Corona	VIVO Rio Pro presented by Corona	Corona Open J- Bay	SHISEIDO Tahiti Pro Presented by Outerknown	Rip Curl WSL Finals
9th	17th	9th	17th	17th	17th	-	-	-	-	-

Scoring Range in 2023							
Range	Waves Caught	Percentage of Total Waves Caught					
Good (6.0-7.9)	13	13%					
Average (4.0-5.9)	23	23%					
Fair (2.0-3.9)	25	25%					
Poor (0-1.9)	38	38%					



Career Finishes at Punta Roca				
Year Round Finish				
CT Debut at this Event				

Caio Ibelli (BRA)



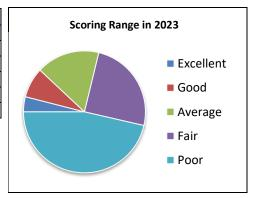
Bio Information				
Age	29			
Height	5"8 (174cm)			
Weight	149.6lbs (68kg)			
Stance	Regular			
Hometown	Sao Paulo			
World CT Titles	-			

2023 CT Stats					
Rank	14				
Total Heat Wins	8				
Average Heat Score	10.58				
Highest Heat Score	16.33 - Round 4, Hurley Pro Sunset Beach v Miguel Pupo				
Best Wave 9.00 - Quarter-Finals, Billabong Pro Pipelin Liam O'Brien					
Best Finish 3rd - Billabong Pro Pipeline					

Career CT Stats					
Years on Tour	8 (2015-2023)				
Total Heat Wins	72				
Average Heat Score	10.80				
Highest Heat Score	18.64 - Round 4, Tahiti Pro Teahupo'o 2019 v Jack Freestone				
Total Events	61				
Best Finish	2nd - Rip Curl Pro Bells Beach 2017				

	2023 CT Finishes									
Billabong Pro Pipeline	Hurley Pro Sunset Beach	MEO Rip Curl Pro Portugal	Rip Curl Pro Bells Beach	Western Australia Margaret River Pro	Surf Ranch Pro	Surf City El Salvador Pro Presented by Corona	VIVO Rio Pro presented by Corona	Corona Open J- Bay	SHISEIDO Tahiti Pro Presented by Outerknown	Rip Curl WSL Finals
3rd	5th	9th	17th	17th	17th	-	-	-	-	-

Scoring Range in 2023							
Range	Waves Caught	Percentage of Total Waves Caught					
Excellent (8.0-10)	5	4%					
Good (6.0-7.9)	10	8%					
Average (4.0-5.9)	21	16%					
Fair (2.0-3.9)	31	24%					
Poor (0-1.9)	58	46%					



Career Finishes at Punta Roca				
Year Round Finish				
2022	Round 3			

Kanoa Igarashi (JAP)



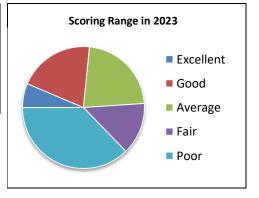
Bio Information					
Age	25				
Height	5"10 (180cm)				
Weight	165lbs (75kg)				
Stance	Regular				
Hometown	Huntington Beach, California				
World CT Titles	-				

2023 CT Stats				
Rank	17			
Total Heat Wins	6			
Average Heat Score	11.55			
Highest Heat Score	16.40 - Round 1, Rip Curl Pro Bells Beach v			
nignest neat score	Gabriel Medina, Liam O'Brien			
Best Wave	8.50 - Round 4, Rip Curl Pro Bells Beach v			
Dest wave	Griffin Colapinto			
	9th - Hurley Pro Sunset Beach			
Best Finish	9th - Rip Curl Pro Bells Beach			
	9th - Surf Ranch Pro			

Career CT Stats					
Years on Tour	7 (2016-2023)				
Total Heat Wins	101				
Average Heat Score	11.41				
Highest Heat Score	18.04 - Round 4, Corona Open J-Bay 2018 v Gabriel Medina, Griffin Colapinto				
Total Events 68					
Best Finish 1st - Corona Bali Protected 2019					


	2023 CT Finishes									
Billabong Pro Pipeline	Hurley Pro Sunset Beach	MEO Rip Curl Pro Portugal	Rip Curl Pro Bells Beach	Western Australia Margaret River Pro	Surf Ranch Pro	Surf City El Salvador Pro Presented by Corona	VIVO Rio Pro presented by Corona	Corona Open J- Bay	SHISEIDO Tahiti Pro Presented by Outerknown	Rip Curl WSL Finals
17th	9th	17th	9th	17th	9th	-	-	-	-	-

Scoring Range in 2023							
Range	Waves Caught	Percentage of Total Waves Caught					
Excellent (8.0-10)	6	6%					
Good (6.0-7.9)	19	20%					
Average (4.0-5.9)	21	22%					
Fair (2.0-3.9)	13	13%					
Poor (0-1.9)	35	37%					



Career Finishes at Punta Roca				
Year Round Finish				
2022	Quarter-Finals			

Barron Mamiya (HAW)



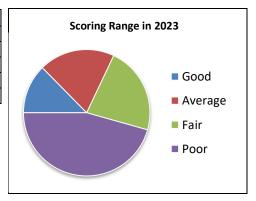
Bio Information				
Age	23			
Height	5"8 (175cm)			
Weight	136.4lbs (62kg)			
Stance	Regular			
Hometown	Haleiwa, Oahu			
World CT Titles	-			

2023 CT Stats					
Rank	18				
Total Heat Wins	6				
Average Heat Score	10.31				
Highest Heat Score 13.1 0- Round 8, Western Australia Marg River Pro v Ryan Callinan					
Best Wave 7.83 - Round 1, Rip Curl Pro Bells Beach v John Florence, Morgan Cibilic					
Best Finish 5th - Western Australia Margaret River Pro					

Career CT Stats					
Years on Tour	4 (2018-2023)				
Total Heat Wins	17				
Average Heat Score	10.09				
Highest Heat Score	17.00 - Final, Hurley Pro Sunset Beach 2022 v Kanoa Igarashi				
Total Events	17				
Best Finish	1st - Hurley Pro Sunset Beach 2022				

	2023 CT Finishes									
Billabong Pro Pipeline	Hurley Pro Sunset Beach	MEO Rip Curl Pro Portugal	Rip Curl Pro Bells Beach	Western Australia Margaret River Pro	Surf Ranch Pro	Surf City El Salvador Pro Presented by Corona	VIVO Rio Pro presented by Corona	Corona Open J- Bay	SHISEIDO Tahiti Pro Presented by Outerknown	Rip Curl WSL Finals
17th	17th	9th	17th	5th	17th	-	-	-	-	-

Scoring Range in 2023						
Range	Waves Caught	Percentage of Total Waves Caught				
Good (6.0-7.9)	13	12%				
Average (4.0-5.9)	20	19%				
Fair (2.0-3.9)	23	22%				
Poor (0-1.9)	47	45%				



Career Finishes at Punta Roca					
Year Round Finish					
2022	Round 3				

Matthew McGillivray (ZAF)



Bio Information				
Age	26			
Height	5"8 (175cm)			
Weight	138.6lbs (63kg)			
Stance	Regular			
Hometown	Jeffreys Bay, Natal			
World CT Titles	-			

2023 CT Stats				
Rank	13			
Total Heat Wins	6			
Average Heat Score 10.79				
Highest Heat Score	15.17 - Round 4, Hurley Pro Sunset Beach v Kanoa Igarashi			
Best Wave	8.00 - Round 4, Hurley Pro Sunset Beach v Kanoa Igarashi			
Best Finish	5th - Hurley Pro Sunset Beach 5th - Rip Curl Pro Bells Beach			

Career CT Stats					
Years on Tour	4 (2018-2023)				
Total Heat Wins	24				
Average Heat Score	11.14				
Highest Heat Score	17.33 - Round 1, Boost Mobile Margaret River Pro presented by Corona 2020-21 v Conner Coffin, Wade Carmichael				
Total Events	24				
Best Finish	-				

	2023 CT Finishes									
Billabong Pro Pipeline	Hurley Pro Sunset Beach	MEO Rip Curl Pro Portugal	Rip Curl Pro Bells Beach	Western Australia Margaret River Pro	Surf Ranch Pro	Surf City El Salvador Pro Presented by Corona	VIVO Rio Pro presented by Corona	Corona Open J- Bay	SHISEIDO Tahiti Pro Presented by Outerknown	Rip Curl WSL Finals
33rd	5th	17th	5th	9th	9th	-	-	-	-	-

Scoring Range in 2023								
Range	e Waves Caught Percentage of Total Waves Caug							
Excellent (8.0-10)	1	1%						
Good (6.0-7.9)	15	15%						
Average (4.0-5.9)	33	33%						
Fair (2.0-3.9)	27	27%						
Poor (0-1.9)	24	24%						



Career Finishes at Punta Roca					
Year Round Finish					
2022	Round 3				

Gabriel Medina (BRA)



Bio Information				
Age	29			
Height	5"10 (180cm)			
Weight	176lbs (80kg)			
Stance	Goofy			
Hometown	Maresias, Sao Paulo			
World CT Titles	2020-21, 2018, 2014			

2023 CT Stats					
Rank	6				
Total Heat Wins	14				
Average Heat Score	13.2				
Highest Heat Score River Pro v Griffin Colapinto					
Best Wave	9.50 - Final, Western Australia Margaret River Pro v Griffin Colapinto				
Best Finish	1st - Western Australia Margaret River Pro				

Career CT Stats					
Years on Tour	13 (2010-2023)				
Total Heat Wins	302				
Average Heat Score	13.43				
Highest Heat Score	19.83 - Round 4, Quiksilver Pro France 2015 v Matt Wilkinson, Owen Wright				
Total Events	115				
Best Finish - 17 Titles	1st - Western Australia Margaret River Pro 2023 1st - Rip Curl Narrabeen Classic presented by Corona 2020-21 1st - Rip Curl Rottnest Search presented by Corona 2020-21 1st - Corona Open J-Bay 2019 1st - Freshwater Pro 2019 1st - Tahiti Pro Teahupoo 2018 1st - Surf Ranch Open 2018 1st - Billabong Pipe Masters 2018 1st - Quiksilver Pro France 2017 1st - MEO Rip Curl Pro Portugal 2017 1st - Fiji Pro 2016 1st - Quiksilver Pro France 2015 1st - Quiksilver Pro France 2015 1st - Quiksilver Pro Gold Coast 2014 1st - Fiji Pro 2014 1st - Billabong Pro Tahiti 2014 1st - Quiksilver Pro France 2011 1st - Rip Curl Search 2011				


	2023 CT Finishes									
Billabong Pro Pipeline	Hurley Pro Sunset Beach	MEO Rip Curl Pro Portugal	Rip Curl Pro Bells Beach	Western Australia Margaret River Pro	Surf Ranch Pro	Surf City El Salvador Pro Presented by Corona	VIVO Rio Pro presented by Corona	Corona Open J- Bay	SHISEIDO Tahiti Pro Presented by Outerknown	Rip Curl WSL Finals
9th	9th	9th	9th	1st	5th	-	-	-	-	-

Scoring Range in 2023							
Range	Waves Caught Percentage of Total Waves Caught						
Excellent (8.0-10)	9	5%					
Good (6.0-7.9)	28	18%					
Average (4.0-5.9)	23	14%					
Fair (2.0-3.9)	23	14%					
Poor (0-1.9)	72	46%					



Career Finishes at Punta Roca				
Year Round Finish				
2022	Semi-Finals			

Seth Moniz (HAW)



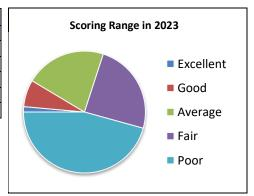
Bio Information				
Age	25			
Height	5"6 (170cm)			
Weight	149.6lbs (68kg)			
Stance	Regular			
Hometown	Honolulu, Oahu			
World CT Titles	-			

2023 CT Stats				
Rank	23			
Total Heat Wins	4			
Average Heat Score	9.27			
Highest Heat Score	13.17 - Round 1, Western Australia Margaret River Pro v John John Florence, Carlos Munoz			
Best Wave	8.33 - Round 1, Hurley Pro Sunset Beach v Keanu Asing , Italo Ferreira			
Best Finish	9th - Billabong Pro Pipeline 9th - Hurley Pro Sunset Beach			

Career CT Stats				
Years on Tour	5 (2018-2023)			
Total Heat Wins	33			
Average Heat Score	10.34			
Highest Heat Score	17.93 - Quarter-Finals, Billabong Pro Pipeline 2022 v John John Florence			
Total Events	31			
Best Finish 2nd - Billabong Pro Pipeline 2022				

	2023 CT Finishes									
Billabong Pro Pipeline	Hurley Pro Sunset Beach	MEO Rip Curl Pro Portugal	Rip Curl Pro Bells Beach	Western Australia Margaret River Pro	Surf Ranch Pro	Surf City El Salvador Pro Presented by Corona	VIVO Rio Pro presented by Corona	Corona Open J- Bay	SHISEIDO Tahiti Pro Presented by Outerknown	Rip Curl WSL Finals
9th	9th	17th	17th	17th	-	-	-	-	-	-

Scoring Range in 2023							
Range	Waves Caught	Percentage of Total Waves Caught					
Excellent (8.0-10)	1	1%					
Good (6.0-7.9)	5	7%					
Average (4.0-5.9)	15	21%					
Fair (2.0-3.9)	17	24%					
Poor (0-1.9)	32	45%					



Career Finishes at Punta Roca				
Year Round Finish				
CT Debut at this Event				

Liam O'Brien (AUS)



Bio Information				
Age	24			
Height	5"10 (180cm)			
Weight	165lbs (75kg)			
Stance	Regular			
Hometown				
World CT Titles	-			

2023 CT Stats				
Rank	18			
Total Heat Wins	6			
Average Heat Score	11.15			
Highest Heat Score	16.07 - Round 1, Western Australia Margaret River Pro v Filipe Toledo, Jerome Forrest			
Best Wave 9.07 - Round 1, Western Australia Margaret River Pro v Filipe Toledo, Jerome Forrest				
Best Finish	5th - Billabong Pro Pipeline			

Career CT Stats					
Years on Tour	3 (2020-2023)				
Total Heat Wins	9				
Average Heat Score	10.53				
Highest Heat Score	16.07 - Round 1, Western Australia Margaret River Pro 2023 v Filipe Toledo, Jerome Forrest				
Total Events	8				
Best Finish	-				

	2023 CT Finishes									
Billabong Pro Pipeline	Hurley Pro Sunset Beach	MEO Rip Curl Pro Portugal	Rip Curl Pro Bells Beach	Western Australia Margaret River Pro	Surf Ranch Pro	Surf City El Salvador Pro Presented by Corona	VIVO Rio Pro presented by Corona	Corona Open J- Bay	SHISEIDO Tahiti Pro Presented by Outerknown	Rip Curl WSL Finals
5th	17th	17th	17th	9th	17th	-	-	-	-	-

Scoring Range in 2023						
Range	Waves Caught	Percentage of Total Waves Caught				
Excellent (8.0-10)	2	2%				
Good (6.0-7.9)	15	17%				
Average (4.0-5.9)	19	22%				
Fair (2.0-3.9)	17	20%				
Poor (0-1.9)	31	36%				



Career Finishes at Punta Roca			
Year Round Finish			
CT Debut at this Event			

Connor O'Leary (AUS)



Bio Information			
Age	29		
Height	6"0 (185cm)		
Weight	187lbs (85kg)		
Stance	Goofy		
Hometown	Cronulla, NSW		
World CT Titles	-		

2023 CT Stats				
Rank	12			
Total Heat Wins	8			
Average Heat Score	11.01			
Highest Heat Score	15.73 - Round 3, Rip Curl Pro Bells Beach v Nat			
The field score	Young			
Best Wave	8.23 - Round 3, Rip Curl Pro Bells Beach v Nat			
Dest wave	Young			
	5th - MEO Rip Curl Pro Portugal			
Best Finish	5th - Rip Curl Pro Bells Beach			
	5th - Western Australia Margaret River Pro			

Career CT Stats				
Years on Tour	5 (2017-2023)			
Total Heat Wins	50			
Average Heat Score	11.26			
Highest Heat Score	18.20 - Round 2, Oi Rio Pro 2017 v Stuart Kennedy			
Total Events	45			
Best Finish	-			

				2	023 CT Finis	hes				
Billabong Pro Pipeline	Hurley Pro Sunset Beach	MEO Rip Curl Pro Portugal	Rip Curl Pro Bells Beach	Western Australia Margaret River Pro	Surf Ranch Pro	Surf City El Salvador Pro Presented by Corona	VIVO Rio Pro presented by Corona	Corona Open J- Bay	SHISEIDO Tahiti Pro Presented by Outerknown	Rip Curl WSL Finals
17th	33rd	5th	5th	5th	9th	-	-	-	-	-

Scoring Range in 2023					
Range	Waves Caught	Percentage of Total Waves Caught			
Excellent (8.0-10)	1	1%			
Good (6.0-7.9)	20	20%			
Average (4.0-5.9)	23	23%			
Fair (2.0-3.9)	18	18%			
Poor (0-1.9)	36	36%			



Career Finishes at Punta Roca			
Year Round Finish			
2022 Round 3			

Bryan Perez (ESA)



Bio Information			
Age	-		
Height	-		
Weight	-		
Stance	Regular		
Hometown			
World CT Titles	-		

	2023 CT Stats		Career CT Stats		
Rank	-	Years on Tour	1 (2022-2022)		
Total Heat Wins	-	Total Heat Wins	0		
Average Heat Score	-	Average Heat Score	8.61		
Highest Heat Score	-	Highest Heat Score	8.96 - Round 1, Surf City El Salvador Pro 2022 v Filipe Toledo, Nat Young		
Best Wave	-		v Filipe Toledo, Nat Young		
Best Finish		Total Events	1		
Dest I mish	-	Best Finish	-		

				2	023 CT Finis	hes				
Billabong Pro Pipeline	Hurley Pro Sunset Beach	MEO Rip Curl Pro Portugal	Rip Curl Pro Bells Beach	Western Australia Margaret River Pro	Surf Ranch Pro	Surf City El Salvador Pro Presented by Corona	VIVO Rio Pro presented by Corona	Corona Open J- Bay	SHISEIDO Tahiti Pro Presented by Outerknown	Rip Curl WSL Finals
-	-	-	-	-	-	-	-	-	-	-

Career Finishes at Punta Roca			
Year Round Finish			
2022	Round 2		

Jack Robinson (AUS)



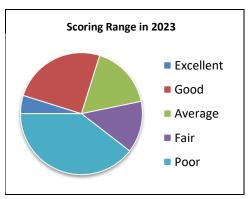
Bio Information			
Age	25		
Height	5"10 (180cm)		
Weight	178.2lbs (81kg)		
Stance	Regular		
Hometown	Margaret River, W.A		
World CT Titles	-		

2023 CT Stats			
Rank	5		
Total Heat Wins	15		
Average Heat Score	12.63		
Highest Heat Score	16.33 - Semi-Finals, Hurley Pro Sunset Beach v Griffin Colapinto		
Best Wave	8.97 - Final, MEO Rip Curl Pro Portugal v Joao Chianca		
Best Finish	1st - Billabong Pro Pipeline		

Career CT Stats				
Years on Tour	8 (2013-2023)			
Total Heat Wins	53			
Average Heat Score	10.44			
Highest Heat Score	18.67 - Round 1, Billabong Pro Pipeline 2022 v Kelly Slater, Lucca Mesinas			
Total Events	28			
Best Finish - 4 Titles	1st - Billabong Pro Pipeline 2023 1st - Margaret River Pro 2022 1st - Quiksilver Pro G-Land 2022 1st - Corona Open Mexico presented by Quiksilver 2020-21			

				2	023 CT Finis	hes				
Billabong Pro Pipeline	Hurley Pro Sunset Beach	MEO Rip Curl Pro Portugal	Rip Curl Pro Bells Beach	Western Australia Margaret River Pro	Surf Ranch Pro	Surf City El Salvador Pro Presented by Corona	VIVO Rio Pro presented by Corona	Corona Open J- Bay	SHISEIDO Tahiti Pro Presented by Outerknown	Rip Curl WSL Finals
1st	3rd	2nd	17th	-	17th	-	-	-	-	-

Scoring Range in 2023					
Range	Waves Caught	Percentage of Total Waves Caught			
Excellent (8.0-10)	6	4%			
Good (6.0-7.9)	31	25%			
Average (4.0-5.9)	21	16%			
Fair (2.0-3.9)	17	13%			
Poor (0-1.9)	49	39%			



Career Finishes at Punta Roca			
Year	Round Finish		
2022	Quarter-Finals		

Callum Robson (AUS)



Bio Information		
Age	22	
Height	5"10 (178cm)	
Weight	173.8lbs (79kg)	
Stance	Regular	
Hometown	Evans Head, NSW	
World CT Titles	-	

2023 CT Stats		
Rank	16	
Total Heat Wins	6	
Average Heat Score	9.67	
Highest Heat Score	15.40 - Quarter-Finals, MEO Rip Curl Pro Portugal v Samuel Pupo	
Best Wave	10.00 - Round 2, MEO Rip Curl Pro Portugal v Gabriel Medina, Maxime Huscenot	
Best Finish	3rd - MEO Rip Curl Pro Portugal	

Career CT Stats				
Years on Tour	2 (2022-2023)			
Total Heat Wins	20			
Average Heat Score	10.05			
Highest Heat Score	15.57 - Round 2, Oi Rio Pro 2022 v Gabriel Medina			
Total Events	16			
Best Finish	-			

	2023 CT Finishes									
Billabong Pro Pipeline	Hurley Pro Sunset Beach	MEO Rip Curl Pro Portugal	Rip Curl Pro Bells Beach	Western Australia Margaret River Pro	Surf Ranch Pro	Surf City El Salvador Pro Presented by Corona	VIVO Rio Pro presented by Corona	Corona Open J- Bay	SHISEIDO Tahiti Pro Presented by Outerknown	Rip Curl WSL Finals
9th	17th	3rd	33rd	9th	17th	-	-	-	-	-

Scoring Range in 2023						
Range Waves Caught Percentage of Total Waves Caugh						
Excellent (8.0-10)	2	2%				
Good (6.0-7.9)	11	12%				
Average (4.0-5.9)	17	19%				
Fair (2.0-3.9)	20	22%				
Poor (0-1.9)	37	42%				



Career Finishes at Punta Roca			
Year	Round Finish		
2022	Quarter-Finals		

Kelly Slater (USA)



Bio Information			
Age	51		
Height	5"8 (175cm)		
Weight	158.4lbs (72kg)		
Stance	Regular		
Hometown	Cocoa Beach, Florida		
World CT Titles	2011, 2010, 2008, 2006, 2005, 1998,		
	1997, 1996, 1995, 1994, 1992		

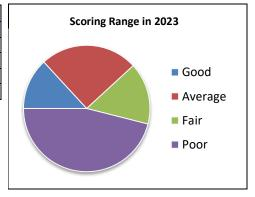
2023 CT Stats				
Rank	21			
Total Heat Wins	4			
Average Heat Score	9.45			
Highest Heat Score	14.17 - Round 1, Western Australia Margaret River Pro v Joao Chianca, Jack Thomas			
Best Wave	7.83 - Round 3, Western Australia Margaret River Pro v Liam O'Brien			
Best Finish	9th - Hurley Pro Sunset Beach 9th - Surf Ranch Pro			

	Career CT Stats
Years on Tour	34 (1989-2023)
Total Heat Wins	863
Average Heat Score	22.06
	101.90 - Round 3, Quiksilver Lacanau Pro
Highest Heat Score	1990 v Nicky Wood
Total Events	290
Best Finish - 56 Titles	1st1st1stBillabong Pro Tahiti 20161st1stQuiksilver Pro Gold Coast 20131stVolcom Fiji Pro 20121st1stVolcom Fiji Pro 20121st1stVolcom Fiji Pro 20121st1stVolcom Fiji Pro 20121st1stQuiksilver Pro Trestles 20121st1stQuiksilver Pro France 20121st1stBillabong Pro Tahiti 20111st1stHurley Pro Trestles 20101st1stRip Curl Pro Bells Beach 20101st1stRip Curl Pro Portugal 20101st1stRip Curl Pro Portugal 20101st1stRip Curl Pro Bells Beach 20081st1stBillabong Pipeline Masters 20081st1stBillabong Pro J-Bay 20081st1stBillabong Pro J-Bay 20051stStBillabong Pro J-Bay 20031st1stBillabong Pro J-Bay 20031st1stBillabong Pro J-Bay 20031st1stBillabong Pro Gold Coast 19981st1stBillabong Pro Gold Coast 19981st1stBillabong Pro Gold Coast 19981st1stBillabong Pro Gold Coas

1st - Rip Curl Pro Hossegor 1996
1st - Quiksilver Surf Masters 1996
1st - Chiemsee Gerry Lopez Pipe Masters
1996
1st - Quiksilver Pro 1995
1st - Chiemsee Pipe Masters 1995
1st - Rip Curl Pro Bells Beach 1994
1st - Chiemsee Gerry Lopez Pipe Masters
1994
1st - Gotcha Lacanau Pro 1994
1st - Marui Pro 1993
1st - Rip Curl Pro Landes 1992
1st - Marui Masters Pipeline 1992

	2023 CT Finishes									
Billabong Pro Pipeline	Hurley Pro Sunset Beach	MEO Rip Curl Pro Portugal	Rip Curl Pro Bells Beach	Western Australia Margaret River Pro	Surf Ranch Pro	Surf City El Salvador Pro Presented by Corona	VIVO Rio Pro presented by Corona	Corona Open J- Bay	SHISEIDO Tahiti Pro Presented by Outerknown	Rip Curl WSL Finals
17th	9th	17th	17th	17th	9th	-	-	-	-	-

Scoring Range in 2023							
Range	Waves Caught	Percentage of Total Waves Caught					
Good (6.0-7.9)	10	13%					
Average (4.0-5.9)	19	25%					
Fair (2.0-3.9)	12	15%					
Poor (0-1.9)	35	46%					



Career Finishes at Punta Roca				
Year Round Finish				
CT Debut at this Event				

Jordy Smith (ZAF)



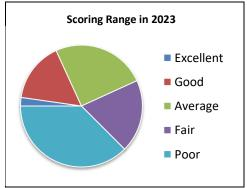
Bio Information			
35			
6"3 (191cm)			
189.2lbs (86kg)			
Regular			
Durban			
-			

2023 CT Stats				
Rank	15			
Total Heat Wins	5			
Average Heat Score 11.41				
Highest Heat Score	14.50 - Round 3, Western Australia Margaret River Pro v Samuel Pupo			
Best Wave	8.50 - Round 3, Billabong Pro Pipeline v Nat Young			
Best Finish 5th - Billabong Pro Pipeline				

Career CT Stats				
Years on Tour	17 (2006-2023)			
Total Heat Wins	290			
Average Heat Score	13.13			
Highest Heat Score	20.00 - Round 3, Corona Open J-Bay 2017 v Leonardo Fioravanti			
Total Events	142			
Best Finish - 6 Titles	1st - Rip Curl Pro Bells Beach 2017 1st - Hurley Pro Trestles 2016 1st - Hurley Pro Trestles 2014 1st - Billabong Rio Pro 2013 1st - Billabong Pro J-Bay 2011 1st - Billabong Pro J-Bay 2010			

	2023 CT Finishes									
Billabong Pro Pipeline	Hurley Pro Sunset Beach	MEO Rip Curl Pro Portugal	Rip Curl Pro Bells Beach	Western Australia Margaret River Pro	Surf Ranch Pro	Surf City El Salvador Pro Presented by Corona	VIVO Rio Pro presented by Corona	Corona Open J- Bay	SHISEIDO Tahiti Pro Presented by Outerknown	Rip Curl WSL Finals
5th	17th	17th	9th	9th	9th	-	-	-	-	-

Scoring Range in 2023							
Range	Waves Caught Percentage of Total Waves C						
Excellent (8.0-10)	2	2%					
Good (6.0-7.9)	14	15%					
Average (4.0-5.9)	22	25%					
Fair (2.0-3.9)	17	19%					
Poor (0-1.9)	33	37%					



Career Finishes at Punta Roca				
Year Round Finish				
2022	Round 3			

Filipe Toledo (BRA)



Bio Information				
Age	28			
Height	5"8 (175cm)			
Weight	140.8lbs (64kg)			
Stance	Regular			
Hometown	Ubatuba, Sao Paulo			
World CT Titles	2022			

2023 CT Stats					
Rank	3				
Total Heat Wins	16				
Average Heat Score	12.39				
Highest Heat Score	17.74 - Final, Hurley Pro Sunset Beach v Griffin Colapinto				
Best Wave	9.47 - Final, Hurley Pro Sunset Beach v Griffin Colapinto				
Best Finish	1st - Hurley Pro Sunset Beach				

Career CT Stats					
Years on Tour	10 (2013-2023)				
Total Heat Wins	219				
Average Heat Score	13.23				
Highest Heat Score	19.87 - Final, Oi Rio Pro 2015 v Bede Durbidge				
Total Events	97				
Best Finish - 13 Titles	1st - Hurley Pro Sunset Beach 20231st - Rip Curl Pro Bells Beach 20221st - Oi Rio Pro 20221st - Di Rio Pro 20221st - Boost Mobile Margaret River Propresented by Corona 2020-211st - Jeep Surf Ranch Pro presented by Adobe2020-211st - Oi Rio Pro 20191st - Oi Rio Pro 20181st - Corona Open J-Bay 20181st - Corona Open J-Bay 20171st - Corona Open J-Bay 20171st - Oi Rio Pro 20151st - Oi Rio Pro 2015				

	2023 CT Finishes									
Billabong Pro Pipeline	Hurley Pro Sunset Beach	MEO Rip Curl Pro Portugal	Rip Curl Pro Bells Beach	Western Australia Margaret River Pro	Surf Ranch Pro	Surf City El Salvador Pro Presented by Corona	VIVO Rio Pro presented by Corona	Corona Open J- Bay	SHISEIDO Tahiti Pro Presented by Outerknown	Rip Curl WSL Finals
5th	1st	17th	3rd	5th	3rd	-	-	-	-	-

Scoring Range in 2023						
Range	Waves Caught	Percentage of Total Waves Caught				
Excellent (8.0-10)	14	10%				
Good (6.0-7.9)	25	17%				
Average (4.0-5.9)	27	19%				
Fair (2.0-3.9)	27	19%				
Poor (0-1.9)	46	33%				



Career Finishes at Punta Roca				
Year	Round Finish			
2022	Final			

Rio Waida (IND)



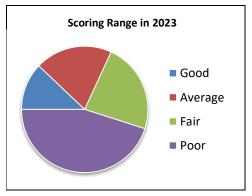
Bio Information				
Age	23			
Height	0"0 (-1cm)			
Weight	-2.2lbs (-1kg)			
Stance	Regular			
Hometown	Bali			
World CT Titles	-			

2023 CT Stats					
Rank	20	Y			
Total Heat Wins	5	Т			
Average Heat Score	9.79	A			
Highest Heat Score	15.16 - Round 1, MEO Rip Curl Pro Portugal v Gabriel Medina, Jordy Smith	н			
Best Wave	7.83 - Round 1, MEO Rip Curl Pro Portugal v Gabriel Medina, Jordy Smith	T B			
Best Finish	5th - MEO Rip Curl Pro Portugal				

Career CT Stats					
Years on Tour	4 (2019-2023)				
Total Heat Wins	8				
Average Heat Score	10.04				
Highest Heat Score	15.16 - Round 1, MEO Rip Curl Pro Portugal 2023 v Gabriel Medina, Jordy Smith				
Total Events	9				
Best Finish	-				

	2023 CT Finishes									
Billabong Pro Pipeline	Hurley Pro Sunset Beach	MEO Rip Curl Pro Portugal	Rip Curl Pro Bells Beach	Western Australia Margaret River Pro	Surf Ranch Pro	Surf City El Salvador Pro Presented by Corona	VIVO Rio Pro presented by Corona	Corona Open J- Bay	SHISEIDO Tahiti Pro Presented by Outerknown	Rip Curl WSL Finals
9th	17th	5th	33rd	33rd	17th	-	-	-	-	-

Scoring Range in 2023						
Range	Waves Caught	Percentage of Total Waves Caught				
Good (6.0-7.9)	11	12%				
Average (4.0-5.9)	18	19%				
Fair (2.0-3.9)	21	23%				
Poor (0-1.9)	41	45%				



Career Finishes at Punta Roca			
Year Round Finish			
CT Debut at this Event			