

Event Notes – WSL Stop #8 VIVO RIO PRO PRESENTED BY CORONA

Friday 23 June, 2023 – Saturday 1 July, 2023

Women's Championship Tour LEADERBOARD 2023

Daul	nk / Nama Country Dair			Delate						Tour Stop					
Rank	+/-	Name	Country	Points	1	2	3	4	5	6	7	8	9	10	11
1	-	Carissa Moore	HAW	45575	1	5	9	5	1	1	3	-	-	-	-
2	-	Tyler Wright	AUS	42095	2	3	17	1	2	9	2	-	-	-	-
3	+1	Caroline Marks	USA	39040	9	2	9	5	3	2	1	-	-	-	-
4	-1	Molly Picklum	AUS	36780	5	1	5	2	5	5	5	-	-	-	-
5	+1	Tatiana Weston-Webb	BRA	29015	5	9	3	5	9	3	5	-	-	-	-
5	+2	Stephanie Gilmore	AUS	29015	17	5	9	3	5	5	3	-	-	-	-
7	-2	Caitlin Simmers	USA	28660	9	5	1	9	9	3	9	-	-	-	-
8	+1	Bettylou Sakura Johnson	HAW	23405	3	9	9	5	9	9	5	-	-	-	-
8	-	Lakey Peterson	USA	23405	3	9	17	9	5	5	9	-	-	-	-
8	+1	Gabriela Bryan	HAW	23405	5	3	9	9	9	9	5	-	-	-	-
11	-	Brisa Hennessy	CRI	14710	5	5	9	17	9	-	-	-	-	-	-
11	-	Sally Fitzgibbons	AUS	14710	9	9	5	9	5	-	-	-	-	-	-
13	-	Courtney Conlogue	USA	14065	17	17	2	9	9	-	-	-	-	-	-
14	-	Isabella Nichols	AUS	13915	9	9	9	3	17	-	-	-	-	-	-
14	-	Macy Callaghan	AUS	13915	9	9	3	9	17	-	-	-	-	-	-
16	+1	Johanne Defay	FRA	13100	INJ	INJ	INJ	17	9	5	9	-	-	-	-
17	-1	Sophie McCulloch	AUS	11010	INJ	INJ	5	9	9	-	-	-	-	-	-
18	-	Teresa Bonvalot	POR	6265	9	17	9	-	-	-	-	-	-	-	-
19	-	Bronte Macaulay	AUS	6085	-	-	-	-	3	-	-	-	-	-	-
20	-	Alyssa Spencer	AUS	5220	9	-	-	-	-	9	-	-	-	-	-

21	-	Yolanda Hopkins	POR	4745	-	-	5	-	-	-	-	-	-	-	-
22	-	Luana Silva	HAW	2610	-	9	-	-	-	-	-	-	-	-	-
22	-	Moana Jones Wong	HAW	2610	9	-	-	-	-	-	-	-	-	-	-
22	-	Kobie Enright	AUS	2610	-	-	-	9	-	-	-	-	-	-	-
22	-	Zoe McDougall	HAW	2610	-	9	-	-	-	-	-	-	-	-	-
22	+4	Leilani McGonagle	CRI	2610	-	-	-	-	-	-	9	-	-	-	-

FIXTURES & RESULTS 2023

Date	Location	Country	Event	Winner	Runner-Up
Jan 29-Feb 10	Banzai Pipeline	Hawaii	Billabong Pro Pipeline	Carissa Moore	Tyler Wright
Feb 12-23	Sunset Beach	Hawaii	Hurley Pro Sunset Beach	Molly Picklum	Caroline Marks
Mar 08-16	Peniche	Portugal	MEO Rip Curl Pro Portugal	Caitlin Simmers	Courtney Conlogue
Apr 04-14	Bells Beach	Australia	Rip Curl Pro Bells Beach	Tyler Wright	Molly Picklum
Apr 20-30	Margaret River Main Break	Australia	Western Australia Margaret River Pro	Carissa Moore	Tyler Wright
May 27-28	Surf Ranch	USA	Surf Ranch Pro	Carissa Moore	Caroline Marks
Jun 09-18	Punta Roca	El Salvador	Surf City El Salvador Pro	Caroline Marks	Tyler Wright
Jun 23-Jul 01	Saquarema	Brazil	VIVO Rio Pro Presented By Corona	-	-
Jul 13-22	Jeffery's Bay	South Africa	Corona Open J- Bay	-	-
Aug 11-20	Teahupoo	Tahiti	SHISEIDO Tahiti Pro Presented By Outerknown	-	-
Sep 07-15	Lower Trestles	USA	Rip Curl WSL Finals	-	-

PAST WORLD CHAMPIONS (1977-2022)

Season	Winner	Country
1977	Margo Oberg	Hawaii
1978	Lynne Boyer	Hawaii
1979	Lynne Boyer	Hawaii
1980	Margo Oberg	Hawaii
1981	Margo Oberg	Hawaii
1982	Debbie Beacham	USA
1983-84	Kim Mearig	USA
1984-85	Freida Zamba	USA
1985-86	Freida Zamba	USA
1986-87	Freida Zamba	USA
1987-88	Wendy Botha	South Africa
1988	Freida Zamba	USA
1989	Wendy Botha	Australia
1990	Pam Burridge	Australia
1991	Wendy Botha	Australia
1992	Wendy Botha	Australia
1993	Pauline Menczer	Australia
1994	Lisa Andersen	USA
1995	Lisa Andersen	USA
1996	Lisa Andersen	USA
1997	Lisa Andersen	USA
1998	Layne Beachley	Australia
1999	Layne Beachley	Australia
2000	Layne Beachley	Australia
2001	Layne Beachley	Australia
2002	Layne Beachley	Australia
2003	Layne Beachley	Australia
2004	Sofia Mulanovich	Peru
2005	Chelsea Hedges	Australia
2006	Layne Beachley	Australia
2007	Stephanie Gilmore	Australia
2008	Stephanie Gilmore	Australia
2009	Stephanie Gilmore	Australia
2010	Stephanie Gilmore	Australia
2011	Carissa Moore	Hawaii
2012	Stephanie Gilmore	Australia
2013	Carissa Moore	Hawaii
2014	Stephanie Gilmore	Australia
2015	Carissa Moore	Hawaii
2016	Tyler Wright	Australia
2017	Tyler Wright	Australia
2018	Stephanie Gilmore	Australia
2019	Carissa Moore	Hawaii
2020-21	Carissa Moore	Hawaii
2022	Stephanie Gilmore	Australia

SAQUAREMA EVENT HISTORY (2017-2022)

_

Season	Winner	Country	Stance	Score	Runner-Up
2017	Tyler Wright	AUS	Regular	17.17	Johanne Defay
2018	Stephanie Gilmore	AUS	Regular	11.53	Lakey Peterson
2019	Sally Fitzgibbons	AUS	Regular	14.64	Carissa Moore
2022	Carissa Moore	HAW	Regular	15.43	Johanne Defay

EVENT APPEARANCE RECORDS (2017-2022)

Total Events	Surfer	Span
4	Sally Fitzgibbons	2017-2022
4	Stephanie Gilmore	2017-2022
4	Johanne Defay	2017-2022
4	Tatiana Weston-Webb	2017-2022
4	Carissa Moore	2017-2022
4	Lakey Peterson	2017-2022
3	Caroline Marks	2018-2022
3	Сосо Но	2017-2019
3	Silvana Lima	2017-2019
3	Nikki van Dijk	2017-2019
3	Bronte Macaulay	2017-2019
3	Tyler Wright	2017-2022
3	Keely Andrew	2017-2019
3	Courtney Conlogue	2017-2022

WSL 2023 CT SEASON LEADERS

Average Heat Score					
Surfer	Average				
Carissa Moore	12.71				
Caroline Marks	11.85				
Tyler Wright	11.57				
Johanne Defay	11.47				
Stephanie Gilmore	11.41				
Molly Picklum	11.36				
Gabriela Bryan	11.27				
Sophie McCulloch	10.92				
Lakey Peterson	10.77				
Caitlin Simmers	10.50				

Highest Scoring Heat						
Surfer	Heat Score	Event				
Carissa Moore	18.13	Western Australia Margaret				
		River Pro				
Carissa Moore	18.00	Surf Ranch Pro				
Carissa Moore	17.54	Surf City El Salvador Pro				
Caroline Marks	17.27	Western Australia Margaret				
		River Pro				
Stephanie Gilmore	16.87	Surf City El Salvador Pro				
Tyler Wright	16.83	Western Australia Margaret				
		River Pro				
Bettylou Sakura Johnson	16.66	Western Australia Margaret				
		River Pro				
Sally Fitzgibbons	16.57	Rip Curl Pro Bells Beach				
Stephanie Gilmore	16.16	Rip Curl Pro Bells Beach				
Lakey Peterson	16.07	Western Australia Margaret				
		River Pro				

Average Wave Score					
Surfer	Average				
Caroline Marks	4.36				
Gabriela Bryan	3.96				
Johanne Defay	3.96				
Lakey Peterson	3.88				
Stephanie Gilmore	3.79				
Carissa Moore	3.75				
Molly Picklum	3.63				
Caitlin Simmers	3.51				
Bronte Macaulay	3.46				
Tyler Wright	3.45				

Most Total Heat Wins					
Heat Wins					
19					
17					
16					
14					
9					
8					
7					
7					
6					
5					

Total Waves Caught					
Surfer	Total Waves				
Tyler Wright	160				
Carissa Moore	133				
Molly Picklum	133				
Caroline Marks	108				
Tatiana Weston-Webb	107				
Caitlin Simmers	106				
Bettylou Sakura Johnson	103				
Stephanie Gilmore	97				
Courtney Conlogue	91				
Gabriela Bryan	89				

Н	ighest Scoring	Wave
Surfer	Heat Score	Event
Carissa Moore	9.67	Semi-Finals, Heat 2, Wave 1, Surf
		Ranch Pro
Carissa Moore	9.63	Quarter-Finals,Heat 2,Wave
		6, Western Australia Margaret
		River Pro
Carissa Moore	9.37	Quarter-Finals, Heat 3, Wave
		2,Surf City El Salvador Pro
Courtney Conlogue	9.00	Final, Heat 1, Wave 1, MEO Rip
		Curl Pro Portugal
Bettylou Sakura Johnson	8.83	Round 1,Heat 5,Wave 5,Western
		Australia Margaret River Pro
Caroline Marks	8.83	Quarter-Finals, Heat 4, Wave
		4, Western Australia Margaret
		River Pro
Stephanie Gilmore	8.83	Round 1,Heat 6,Wave 7,Rip Curl
		Pro Bells Beach
Tyler Wright	8.83	Round 1,Heat 2,Wave 3,Western
		Australia Margaret River Pro
Stephanie Gilmore	8.77	Quarter-Finals,Heat 2,Wave
		4,Surf City El Salvador Pro
Caitlin Simmers	8.67	Semi-Finals, Heat 2, Wave 1, MEO
		Rip Curl Pro Portugal
Caroline Marks	8.67	Round 3, Heat 8, Wave 5, Western
		Australia Margaret River Pro
Stephanie Gilmore	8.67	Round 1,Heat 4,Wave 1,Western
		Australia Margaret River Pro

Highest % of Excellent Scores of total waves caught					
Surfer	Excellent Scores (8.0 – 10.0)				
Carissa Moore	9%				
Stephanie Gilmore	8%				
Tyler Wright	6%				
Caroline Marks	5%				
Caitlin Simmers	4%				
Gabriela Bryan	2%				
Sally Fitzgibbons	2%				
Courtney Conlogue	1%				
Lakey Peterson	1%				
Bettylou Sakura Johnson	1%				

2023 SURFERS BIOS

Gabriela Bryan (HAW)



Bio Information					
Age	21				
Height	-				
Weight	-				
Stance	Regular				
Hometown	Kilauea, Kauai				
World CT Titles	-				

2023 CT Stats					
Rank	8				
Total Heat Wins	7				
Average Heat Score	11.27				
Highest Heat Score	15.00 - Round 2, Surf City El Salvador Pro v Lakey Peterson 15.00 - Quarter-Finals, Hurley Pro Sunset Beach v Carissa Moore				
Best Wave	8.17 - Round 2, Western Australia Margaret River Pro v Brisa Hennessy, Isabella Nichols				
Best Finish 3rd - Hurley Pro Sunset Beach					

Career CT Stats					
Years on Tour	2 (2019-2023)				
Total Heat Wins	7				
Average Heat Score	11.00				
Highest Heat Score	15.00 - Round 2, Surf City El Salvador Pro 2023 v Lakey Peterson 15.00 - Quarter-Finals, Hurley Pro Sunset Beach 2023 v Carissa Moore				
Total Events	18				
Best Finish	-				

	2023 CT Finishes									
Billabong Pro Pipeline	Hurley Pro Sunset Beach	MEO Rip Curl Pro Portugal	Rip Curl Pro Bells Beach	Western Australia Margaret River Pro	Surf Ranch Pro	Surf City El Salvador Pro	VIVO Rio Pro Presented By Corona	Corona Open J- Bay	SHISEIDO Tahiti Pro Presented By Outerknown	Rip Curl WSL Finals
5th	3rd	9th	9th	9th	9th	5th	-	-	-	-

Scoring Range in 2023							
Range	Waves Caught	Percentage of Total Waves Caught					
Excellent (8.0-10)	2	2%					
Good (6.0-7.9)	22	24%					
Average (4.0-5.9)	23	25%					
Fair (2.0-3.9)	21	23%					
Poor (0-1.9)	21	23%					



Career Finishes at Saquarema					
Year Round Finish					
2022	Semi-Finals				

Johanne Defay (FRA)



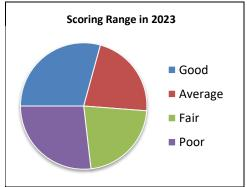
Bio Information				
Age	29			
Height	5"4 (165cm)			
Weight	132lbs (60kg)			
Stance	Regular			
Hometown	La Reunion			
World CT Titles	-			

1.48
1.48
5.03 - Round 1, Surf Ranch Pro v Carissa oore, Caitlin Simmers, Bettylou Sakura hnson
93 - Round 1, Surf Ranch Pro v Carissa oore, Caitlin Simmers, Bettylou Sakura hnson
h - Surf Ranch Pro

Career CT Stats					
Years on Tour	8 (2012-2023)				
Total Heat Wins	88				
Average Heat Score	11.82				
Highest Heat Score	18.60 - Round 4, Fiji Women's Pro 2015 v Tyler Wright				
Total Events	84				
Best Finish - 5 Titles	1st - Roxy Pro G-Land 2022 1st - Jeep Surf Ranch Pro presented by Adobe 2020-21 1st - Margaret River Pro/ Uluwatu CT 2018 1st - Fiji Women's Pro 2016 1st - Women's Vans US Open of Surfing 2015				

	2023 CT Finishes									
Billabong Pro Pipeline	Hurley Pro Sunset Beach	MEO Rip Curl Pro Portugal	Rip Curl Pro Bells Beach	Western Australia Margaret River Pro	Surf Ranch Pro	Surf City El Salvador Pro	VIVO Rio Pro Presented By Corona	Corona Open J- Bay	SHISEIDO Tahiti Pro Presented By Outerknown	Rip Curl WSL Finals
-	-	-	17th	9th	5th	9th	-	-	-	-

Scoring Range in 2023							
Range	Waves Caught Percentage of Total Waves Caug						
Good (6.0-7.9)	12	29%					
Average (4.0-5.9)	9	21%					
Fair (2.0-3.9)	9	21%					
Poor (0-1.9)	11	26%					



Career Finishes at Saquarema					
Year	Round Finish				
2022	Final				
2019	Round 3				
2018	Round 3				
2017	Final				

Stephanie Gilmore (AUS)



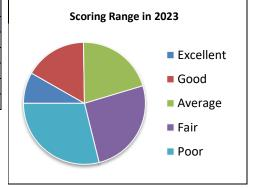
Bio Information				
35				
5"10 (178cm)				
147.4lbs (67kg)				
Regular				
Kingscliff, NSW				
2022, 2018, 2014, 2012, 2010, 2009,				
2008, 2007				

2023 CT Stats				
Rank	5			
Total Heat Wins	8			
Average Heat Score	11.41			
Highest Heat Score	16.87 - Quarter-Finals, Surf City El Salvador Pro v Molly Picklum			
Best Wave	8.83 - Round 1, Rip Curl Pro Bells Beach v Courtney Conlogue, Brisa Hennessy			
Best Finish	3rd - Rip Curl Pro Bells Beach 3rd - Surf City El Salvador Pro			

	Career CT Stats
Years on Tour	16 (2005-2023)
Total Heat Wins	312
Average Heat Score	13.57
Highest Heat Score	19.77 - Round 2, Roxy Pro Gold Coast 2016 v Coco Ho
Total Events	137
Best Finish - 33 Titles	 1st 1st Surf City El Salvador Pro 2022 1st - Corona Open Mexico presented by Quiksilver 2020-21 1st - Corona Bali Protected 2019 1st - Rip Curl Women's Pro Bells Beach 2018 1st - Oi Rio Women's Pro 2018 1st - Corona Open J-Bay 2018 1st - Corona Open J-Bay 2018 1st - Roxy Pro Gold Coast 2017 1st - Roxy Pro Gold Coast 2017 1st - Roxy Pro Gold Coast 2014 1st - Cascais Women's Pro 2014 1st - Cascais Women's Pro 2014 1st - Roxy Pro Gold Coast 2012 1st - TSB Bank NZ Surf Festival 2012 1st - Roxy Pro Gold Coast 2010 1st - Roxy Pro France 2011 1st - Roxy Pro Gold Coast 2010 1st - Rip Curl Pro Bells Beach 2010 1st - Rip Curl Search 2010 1st - Rip Curl Search 2010 1st - Rip Curl Pro Mademoiselle 2008 1st - Roxy Pro Sonde Coast 2009 1st - Rip Curl Pro Mademoiselle 2008 1st - Rip Curl Pro Mademoiselle 2008 1st - Rip Curl Pro Mademoiselle 2008 1st - Rip Curl Vomen's Pro Bells Beach 2007 1st - Rip Curl Women's Pro Bells Beach 2007 1st - Rip Curl Women's Pro Bells Beach 2007 1st - Rip Curl Vomen's Pro Bells Beach 2007 1st - Rip Curl Vomen's Pro Bells Beach 2007 1st - Rip Curl Women's Pro Bells Beach 2007 1st - Rip Curl Women's Pro Bells Beach 2007 1st - Havaianas Beachley Classic 2007

	2023 CT Finishes									
Billabong Pro Pipeline	Hurley Pro Sunset Beach	MEO Rip Curl Pro Portugal	Rip Curl Pro Bells Beach	Western Australia Margaret River Pro	Surf Ranch Pro	Surf City El Salvador Pro	VIVO Rio Pro Presented By Corona	Corona Open J- Bay	SHISEIDO Tahiti Pro Presented By Outerknown	Rip Curl WSL Finals
17th	5th	9th	3rd	5th	5th	3rd	-	-	-	-

Scoring Range in 2023							
Range	Waves Caught	Percentage of Total Waves Caught					
Excellent (8.0-10)	8	8%					
Good (6.0-7.9)	16	16%					
Average (4.0-5.9)	20	20%					
Fair (2.0-3.9)	25	25%					
Poor (0-1.9)	28	28%					



Career Finishes at Saquarema					
Year	Round Finish				
2022	Round 2				
2019	Semi-Finals				
2018	Final				
2017 Quarter-Finals					

Silvana Lima (BRA)



Bio Information				
Age	38			
Height	5"1 (155cm)			
Weight	107.8lbs (49kg)			
Stance	Regular			
Hometown	Paracuru, Ceara			
World CT Titles	-			

2023 CT Stats					
-					
-					
-					
-					
-					
-					

Career CT Stats				
Years on Tour	15 (2005-2019)			
Total Heat Wins	131			
Average Heat Score	11.65			
Highest Heat Score	18.80 - Quarter-Finals, Roxy Pro Gold Coast 2007 v Melanie Redman-Carr			
Total Events	92			
Best Finish - 4 Titles	1st - Swatch Pro 2017 1st - Movistar Peru Classic 2010 1st - Rip Curl Women's Pro Bells Beach 2009 1st - Beachley Classic 2009			

	2023 CT Finishes									
Billabong Pro Pipeline	Hurley Pro Sunset Beach	MEO Rip Curl Pro Portugal	Rip Curl Pro Bells Beach	Western Australia Margaret River Pro	Surf Ranch Pro	Surf City El Salvador Pro	VIVO Rio Pro Presented By Corona	Corona Open J- Bay	SHISEIDO Tahiti Pro Presented By Outerknown	Rip Curl WSL Finals
-	-	-	-	-	-	-	-	-	-	-

Career Finishes at Saquarema					
Year	Round Finish				
2019	Quarter-Finals				
2018	Quarter-Finals				
2017	Round 2				

Caroline Marks (USA)



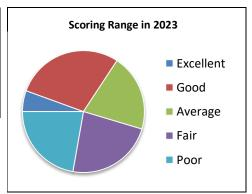
Bio Information				
Age	21			
Height	5"4 (165cm)			
Weight	127.6lbs (58kg)			
Stance	Goofy			
Hometown	Melbourne, Florida			
World CT Titles	-			

2023 CT Stats				
Rank	3			
Total Heat Wins	16			
Average Heat Score	11.85			
Highest Heat Score	17.27 - Round 3, Western Australia Margaret			
The st heat score	River Pro v Brisa Hennessy			
Best Wave	8.83 - Quarter-Finals, Western Australia			
Dest wave	Margaret River Pro v Sally Fitzgibbons			
Best Finish 1st - Surf City El Salvador Pro				

Career CT Stats				
Years on Tour	5 (2015-2023)			
Total Heat Wins	45			
Average Heat Score	10.76			
Highest Heat Score	17.60 - Round 3, Margaret River Pro 2019 v Paige Hareb			
Total Events	41			
Best Finish - 4 Titles	1st - Surf City El Salvador Pro 2023 1st - Rip Curl Narrabeen Classic presented by Corona 2020-21 1st - Boost Mobile Pro Gold Coast 2019 1st - MEO Rip Curl Pro 2019			

	2023 CT Finishes									
Billabong Pro Pipeline	Hurley Pro Sunset Beach	MEO Rip Curl Pro Portugal	Rip Curl Pro Bells Beach	Western Australia Margaret River Pro	Surf Ranch Pro	Surf City El Salvador Pro	VIVO Rio Pro Presented By Corona	Corona Open J- Bay	SHISEIDO Tahiti Pro Presented By Outerknown	Rip Curl WSL Finals
9th	2nd	9th	5th	3rd	2nd	1st	-	-	-	-

Scoring Range in 2023						
Range	Percentage of Total Waves Caught					
Excellent (8.0-10)	6	5%				
Good (6.0-7.9)	31	28%				
Average (4.0-5.9)	22	20%				
Fair (2.0-3.9)	25	23%				
Poor (0-1.9)	24	22%				



Career Finishes at Saquarema				
Year Round Finish				
2022	Quarter-Finals			
2019	Round 3			
2018	Round 3			

Carissa Moore (HAW)




Bio Information					
Age	30				
Height	5"6 (170cm)				
Weight	138.6lbs (63kg)				
Stance	Regular				
Hometown	Honolulu, Oahu				
World CT Titles	2020-21, 2019, 2015, 2013, 2011				

2023 CT Stats				
Rank	1			
Total Heat Wins	19			
Average Heat Score	12.71			
Highest Heat Score	18.13 - Quarter-Finals, Western Australia Margaret River Pro v Lakey Peterson			
Best Wave 9.67 - Semi-Finals, Surf Ranch Pro v Tatian Weston-Webb				
Best Finish - 3 Titles 1st - Billabong Pro Pipeline 1st - Western Australia Margaret River Pro 1st - Surf Ranch Pro				

Career CT Stats					
Years on Tour	15 (2005-2023)				
Total Heat Wins	289				
Average Heat Score	13.73				
Highest Heat Score	19.50 - Final, Target Maui Pro 2015 v Sally Fitzgibbons 19.50 - Round 3, Roxy Pro Gold Coast 2014 v Pauline Ado, Malia Manuel				
Total Events	122				
Best Finish - 28 Titles	1st - Billabong Pro Pipeline 20231st - Western Australia Margaret River Pro20231st - Surf Ranch Pro 20231st - Oi Rio Pro 20221st - Rip Curl Newcastle Cup presented byCorona 2020-211st - Corona J-Bay Open 20191st - Corona J-Bay Open 20191st - Roxy Pro France 20191st - Beachwaver Maui Women's Pro 20181st - Beachwaver Maui Women's Pro 20181st - Roxy Pro France 20171st - Roxy Pro France 20161st - Swatch Women's Pro 20151st - Roxy Pro France 20161st - Roxy Pro Gold Coast 20151st - Rip Curl Women's Pro Bells Beach 20151st - Rip Curl Women's Pro Bells Beach 20141st - Target Maui Pro 20141st - Women's Drug Aware Margaret RiverPro 20131st - Rip Curl Women's Pro Bells Beach 20131st - Rip Curl Women's Pro 20131st - Rip Curl Women's Pro 20131st - Rip Curl Women's Pro 20111st - Sillabong Rio Pro 20111st - Billabong Rio Pro 20111st - TSB Bank NZ Surf Festival 20101st - Rip Curl Pro Portugal 20101st - Gidget Pro Sunset Beach 2009				

	2023 CT Finishes									
Billabong Pro Pipeline	Hurley Pro Sunset Beach	MEO Rip Curl Pro Portugal	Rip Curl Pro Bells Beach	Western Australia Margaret River Pro	Surf Ranch Pro	Surf City El Salvador Pro	VIVO Rio Pro Presented By Corona	Corona Open J- Bay	SHISEIDO Tahiti Pro Presented By Outerknown	Rip Curl WSL Finals
1st	5th	9th	5th	1st	1st	3rd	-	-	-	-

Scoring Range in 2023							
Range	nge Waves Caught Percentage of Total Waves Cau						
Excellent (8.0-10)	12	9%					
Good (6.0-7.9)	22	16%					
Average (4.0-5.9)	26	19%					
Fair (2.0-3.9)	26	19%					
Poor (0-1.9)	47	35%					



Career Finishes at Saquarema					
Year	Round Finish				
2022	Final				
2019	Final				
2018	Quarter-Finals				
2017	Round 2				

Lakey Peterson (USA)



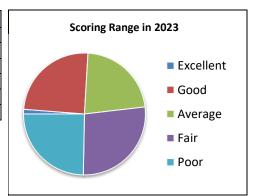
Bio Information				
Age	28			
Height	5"6 (170cm)			
Weight	129.8lbs (59kg)			
Stance	Regular			
Hometown	Santa Barbara, California			
World CT Titles	-			

2023 CT Stats					
Rank	8				
Total Heat Wins	4				
Average Heat Score	10.77				
Highest Heat Score	16.07 - Round 1, Western Australia Margaret River Pro v Stephanie Gilmore, Caitlin Simmers				
Best Wave	8.40 - Round 1, Western Australia Margaret River Pro v Stephanie Gilmore, Caitlin Simmers				
Best Finish	3rd - Billabong Pro Pipeline	1			

Career CT Stats					
Years on Tour	10 (2011-2023)				
Total Heat Wins	136				
Average Heat Score	12.80				
Highest Heat Score	19.76 - Quarter-Finals, Nike US Open of Surfing 2012 v Sage Erickson				
Total Events	90				
Best Finish - 5 Titles	1st - Margaret River Pro 2019 1st - Freshwater Pro 2019 1st - Roxy Pro Gold Coast 2018 1st - Corona Bali Protected 2018 1st - Nike US Open of Surfing 2012				

	2023 CT Finishes									
Billabong Pro Pipeline	Hurley Pro Sunset Beach	MEO Rip Curl Pro Portugal	Rip Curl Pro Bells Beach	Western Australia Margaret River Pro	Surf Ranch Pro	Surf City El Salvador Pro	VIVO Rio Pro Presented By Corona	Corona Open J- Bay	SHISEIDO Tahiti Pro Presented By Outerknown	Rip Curl WSL Finals
3rd	9th	17th	9th	5th	5th	9th	-	-	-	-

Scoring Range in 2023							
Range	Waves Caught	Percentage of Total Waves Caught					
Excellent (8.0-10)	1	1%					
Good (6.0-7.9)	20	24%					
Average (4.0-5.9)	18	22%					
Fair (2.0-3.9)	22	27%					
Poor (0-1.9)	20	24%					



Career Finishes at Saquarema				
Year	Round Finish			
2022	Quarter-Finals			
2019	Quarter-Finals			
2018	Final			
2017	Round 4			

Molly Picklum (AUS)



Bio Information				
Age	20			
Height	5"4 (165cm)			
Weight	136.4lbs (62kg)			
Stance	Regular			
Hometown	Gosford, NSW			
World CT Titles	-			

2023 CT Stats					
Rank	4				
Total Heat Wins	14				
Average Heat Score	11.36				
Highest Heat Score	15.83 - Round 2, Surf City El Salvador Pro v Johanne Defay				
Best Wave	8.00 - Round 1, Rip Curl Pro Bells Beach v Johanne Defay, Macy Callaghan 8.00 - Round 1, Billabong Pro Pipeline v Courtney Conlogue, Tyler Wright				
Best Finish	1st - Hurley Pro Sunset Beach				

Career CT Stats					
Years on Tour 1 (2023-2023)					
Total Heat Wins	14				
Average Heat Score	11.36				
Highest Heat Score	15.83 - Round 2, Surf City El Salvador Pro 2023 v Johanne Defay				
Total Events	12				
Best Finish	1st - Hurley Pro Sunset Beach 2023				

	2023 CT Finishes									
Billabong Pro Pipeline	Hurley Pro Sunset Beach	MEO Rip Curl Pro Portugal	Rip Curl Pro Bells Beach	Western Australia Margaret River Pro	Surf Ranch Pro	Surf City El Salvador Pro	VIVO Rio Pro Presented By Corona	Corona Open J- Bay	SHISEIDO Tahiti Pro Presented By Outerknown	Rip Curl WSL Finals
5th	1st	5th	2nd	5th	5th	5th	-	-	-	-

Scoring Range in 2023							
Range	Waves Caught	Percentage of Total Waves Caught					
Excellent (8.0-10)	2	1%					
Good (6.0-7.9)	23	17%					
Average (4.0-5.9)	35	26%					
Fair (2.0-3.9)	33	24%					
Poor (0-1.9)	40	30%					



Career Finishes at Saquarema			
Year Round Finish			
CT Debut at this Event			

Bettylou Sakura Johnson (HAW)



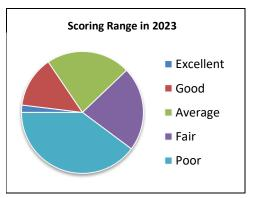
Bio Information			
Age	18		
Height	5"6 (168cm)		
Weight	127.6lbs (58kg)		
Stance	Regular		
Hometown			
World CT Titles	-		

2023 CT Stats				
Rank	8			
Total Heat Wins	7			
Average Heat Score	10.2			
Highest Heat Score	16.66 - Round 1, Western Australia Margaret River Pro v Courtney Conlogue, Tatiana Weston-Webb			
Best Wave	8.83 - Round 1, Western Australia Margaret River Pro v Courtney Conlogue, Tatiana Weston-Webb			
Best Finish	3rd - Billabong Pro Pipeline			

Career CT Stats				
Years on Tour	1 (2023-2023)			
Total Heat Wins	7			
Average Heat Score	10.20			
Highest Heat Score	16.66 - Round 1, Western Australia Margaret River Pro 2023 v Courtney Conlogue, Tatiana Weston-Webb			
Total Events	13			
Best Finish	-			


	2023 CT Finishes									
Billabong Pro Pipeline	Hurley Pro Sunset Beach	MEO Rip Curl Pro Portugal	Rip Curl Pro Bells Beach	Western Australia Margaret River Pro	Surf Ranch Pro	Surf City El Salvador Pro	VIVO Rio Pro Presented By Corona	Corona Open J- Bay	SHISEIDO Tahiti Pro Presented By Outerknown	Rip Curl WSL Finals
3rd	9th	9th	5th	9th	9th	5th	-	-	-	-

Scoring Range in 2023						
Range Waves Caught Percentage of Total Waves Ca						
Excellent (8.0-10)	2	1%				
Good (6.0-7.9)	14	13%				
Average (4.0-5.9)	23	22%				
Fair (2.0-3.9)	23	22%				
Poor (0-1.9)	41	39%				



Career Finishes at Saquarema			
Year Round Finish			
CT Debut at this Event			

Caitlin Simmers (USA)



Bio Information				
Age	17			
Height	5"2 (158cm)			
Weight	114.4lbs (52kg)			
Stance	Regular			
Hometown	Oceanside, California			
World CT Titles	-			

2023 CT Stats				
Rank	7			
Total Heat Wins	9			
Average Heat Score	10.5			
	15.24 - Round 2, Western Australia Margaret			
Highest Heat Score	River Pro v Courtney Conlogue, Macy			
	Callaghan			
Best Wave	8.67 - Semi-Finals, MEO Rip Curl Pro Portugal			
Dest wave	v Macy Callaghan			
Best Finish	1st - MEO Rip Curl Pro Portugal			

Career CT Stats				
Years on Tour	1 (2023-2023)			
Total Heat Wins	9			
Average Heat Score	10.50			
Highest Heat Score	15.24 - Round 2, Western Australia Margaret River Pro 2023 v Courtney Conlogue, Macy Callaghan			
Total Events	8			
Best Finish	1st - MEO Rip Curl Pro Portugal 2023			

	2023 CT Finishes									
Billabong Pro Pipeline	Hurley Pro Sunset Beach	MEO Rip Curl Pro Portugal	Rip Curl Pro Bells Beach	Western Australia Margaret River Pro	Surf Ranch Pro	Surf City El Salvador Pro	VIVO Rio Pro Presented By Corona	Corona Open J- Bay	SHISEIDO Tahiti Pro Presented By Outerknown	Rip Curl WSL Finals
9th	5th	1st	9th	9th	3rd	9th	-	-	-	-

Scoring Range in 2023							
Range	Waves Caught	Percentage of Total Waves Caught					
Excellent (8.0-10)	5	4%					
Good (6.0-7.9)	15	14%					
Average (4.0-5.9)	26	24%					
Fair (2.0-3.9)	24	22%					
Poor (0-1.9)	36	33%					



Career Finishes at Saquarema			
Year Round Finish			
CT Debut at this Event			

Tatiana Weston-Webb (BRA)



	Bio Information
Age	27
Height	5"4 (163cm)
Weight	123.2lbs (56kg)
Stance	Goofy
Hometown	Princeville, Kauai
World CT Titles	-

	2023 CT Stats
Rank	5
Total Heat Wins	6
Average Heat Score	9.32
Highest Heat Score	15.83 - Round 1, Surf Ranch Pro v Stephanie
Tighest fleat Score	Gilmore, Tyler Wright, Alyssa Spencer
Best Wave	8.33 - Round 1, Surf Ranch Pro v Stephanie
Best wave	Gilmore, Tyler Wright, Alyssa Spencer
Best Finish	3rd - MEO Rip Curl Pro Portugal
Dest Fillisit	3rd - Surf Ranch Pro

	Career CT Stats
Years on Tour	7 (2014-2023)
Total Heat Wins	96
Average Heat Score	11.82
Highest Heat Score	18.54 - Quarter-Finals, Corona Open J-Bay 2018 v Sage Erickson
Total Events	79
Best Finish - 4 Titles	1st - MEO Pro Portugal 2022 1st - Corona Open J-Bay 2022 1st - Boost Mobile Margaret River Pro presented by Corona 2020-21 1st - Vans US Open of Surfing 2016

				2	023 CT Finis	hes				
Billabong Pro Pipeline	Hurley Pro Sunset Beach	MEO Rip Curl Pro Portugal	Rip Curl Pro Bells Beach	Western Australia Margaret River Pro	Surf Ranch Pro	Surf City El Salvador Pro	VIVO Rio Pro Presented By Corona	Corona Open J- Bay	SHISEIDO Tahiti Pro Presented By Outerknown	Rip Curl WSL Finals
5th	9th	3rd	5th	9th	3rd	5th	-	-	-	-

	Scoring Range	in 2023
Range	Waves Caught	Percentage of Total Waves Caught
Excellent (8.0-10)	1	0%
Good (6.0-7.9)	13	12%
Average (4.0-5.9)	24	22%
Fair (2.0-3.9)	25	23%
Poor (0-1.9)	44	41%



Career Finishe	s at Saquarema
Year	Round Finish
2022	Semi-Finals
2019	Quarter-Finals
2018	Semi-Finals
2017	Round 2

Tyler Wright (AUS)



	Bio Information
Age	29
Height	5"6 (170cm)
Weight	149.6lbs (68kg)
Stance	Regular
Hometown	Culburra Beach, NSW
World CT Titles	2017, 2016

	2023 CT Stats
Rank	2
Total Heat Wins	17
Average Heat Score	11.57
Highest Heat Score	16.83 - Round 1, Western Australia Margaret River Pro v Johanne Defay, Macy Callaghan
Best Wave	8.83 - Round 1, Western Australia Margaret River Pro v Johanne Defay, Macy Callaghan
Best Finish	1st - Rip Curl Pro Bells Beach

	Career CT Stats
Years on Tour	13 (2008-2023)
Total Heat Wins	211
Average Heat Score	12.92
Highest Heat Score	19.20 - Final, Roxy Pro France 2014 v Courtney Conlogue
Total Events	96
Best Finish - 16 Titles	1st - Rip Curl Pro Bells Beach 20231st - Rip Curl Pro Bells Beach 20221st - Rip Curl Pro Bells Beach 20221st - Oi Rio Women's Pro 20171st - Oi Rio Women's Pro 20161st - Women's Drug Aware Margaret RiverPro 20161st - Oi Rio Women's Pro 20161st - Naui Women's Pro 20161st - Naui Women's Pro 20161st - Swatch Women's Pro 20161st - Roxy Pro France 20151st - Vans US Open of Surfing 20141st - Roxy Pro Gold Coast 20131st - Colgate Plax Girls Rio Pro 20131st - O'Neill Women's World Cup 20101st - Beachley Classic 2008

				2	023 CT Finis	hes				
Billabong Pro Pipeline	Hurley Pro Sunset Beach	MEO Rip Curl Pro Portugal	Rip Curl Pro Bells Beach	Western Australia Margaret River Pro	Surf Ranch Pro	Surf City El Salvador Pro	VIVO Rio Pro Presented By Corona	Corona Open J- Bay	SHISEIDO Tahiti Pro Presented By Outerknown	Rip Curl WSL Finals
2nd	3rd	17th	1st	2nd	9th	2nd	-	-	-	-

	Scoring Range	in 2023
Range	Waves Caught	Percentage of Total Waves Caught
Excellent (8.0-10)	10	6%
Good (6.0-7.9)	27	16%
Average (4.0-5.9)	31	19%
Fair (2.0-3.9)	32	20%
Poor (0-1.9)	60	37%

Excellent Good Average Fair Poor
--

Scoring Range in 2023

Career Finishes at Saquarema	
Year	Round Finish
2018	Round 3
2017	Final